
Exquisite Wood Embellishments



"Leading the Pack

Volume 55

Your Source for

Decorative Wood Components

Who We Are...

"Leading the Pack"

Timber Wolf Forest Products PO Box 608 3189 Freezer Locker Rd Hudson, NC 28638 877-504-9653 (WOLF) Sales@TimberWolfForest.com www.TimberWolfForest.com



As Unique



As Our Name

 \bigcirc

 $\neg y$



Who We Are...

5

TABLE OF CONTENTS 6

Who We Are	Pages 4-5
New Products	Pages 6-8
Quick Product Guide	Pages 9-27
Corbels, Brackets, and Carved Onlays	Pages 28-50
Floating Shelves	Pages 52-53
Kitchen Island Legs (36" & 42")- Round Profile	Pages 54-78
Kitchen Island Legs (36" & 42")- Square Profile	Pages 79-100
Corner Posts & Vanity Legs	Pages 101-107
Cabriole & Queen Anne Legs	Pages 108-112
Furniture Legs (18", 21", & 29")	Pages 113-141
Pedestal Feet	Pages 142-145
Bun Feet (4")	Pages 146 -148
Bun Feet (4.5")	Pages 149-151
Bun Feet (Various Heights)	Pages 152-154
Tapered Peg Feet	Page 155
Queen Anne Feet	Page 156
Custom Product Information	Page 157
Available Species	Page 158-159
Extra Operations	Page 160
Order Form & Resources	Page 161-163



Our Mission Statement

TIMBER WOLF FOREST PRODUCTS IS A NORTH CAROLINA BASED MANUFACTURER AND DISTRIBUTOR THAT EMBODIES THE IDEA OF DEVELOPING, MACHINING, AND DISTRIBUTING AN EXTENSIVE LINE OF COMPONENTS TO THE CABINET AND FURNITURE INDUSTRIES. WE ARE COMMITTED TO BRINGING THE BEST OF WOODWORKING TALENT, CUSTOM CAPABILITIES, AND THE INGENUITY OF CREATIVE DEVELOPMENT TO THE MARKETPLACE AT A COMPETITIVE PRICE. TIMBER WOLF RECOGNIZES AND CELEBRATES THAT OUR SUCCESS AS A BUSINESS AND INDIVIDUALS IS DEPENDENT ON OUR ABILITY TO MAINTAIN AND GROW OUR FAITH IN GOD.





TIMBER WOLF FOREST PRODUCTS HAS BEEN THE INDUSTRY'S FOREMOST SOURCE FOR FINE WOOD COMPONENTS SINCE OCTOBER OF 1998. FOUNDED BY RANDY D. ROPER, TIMBER WOLF FOREST PRODUCTS BEGAN ITS JOURNEY AS A COMPONENT PROVIDER TO LARGE FURNITURE MANUFACTURERS. AS THE FURNITURE INDUSTRY BEGAN TO OUTSOURCE OVERSEAS, TIMBER WOLF DIVERSIFIED INTO THE HOTEL AND HOSPITALITY, STORE FIXTURE, MILLWORK AND CABINET INDUSTRIES. OUR EXPERTISE WAS EAGERLY WELCOMED IN THESE NEW INDUSTRIES. RANDY, HIS WIFE, RITA AND THEIR CHILDREN, MADISON AND HOLLIE ARE ALL ACTIVELY INVOLVED WITH THE OPERATIONS AT TIMBER WOLF AND COLLECTIVELY BRING YEARS OF EXPERIENCE TO THE TABLE. WE USE THIS WORKING EXPERIENCE TO OFFER OUR CUSTOMERS EXCEPTIONAL VALUE AND QUALITY PARTS AT COMPETITIVE PRICES. WE ARE INDUSTRY RENOWN FOR OUR CRITICAL SANDING PROCESS THAT SERVES AS THE FOUNDATION FOR SUPERIOR FINISHES. WE ARE ACCUSTOMED TO MACHINING COMPLICATED PATTERNS INCLUDING ROPING, REEDING, FLUTING AND CARVING. TIMBER WOLF RESOLVES TO ALWAYS MANUFACTURE AS MANY COMPONENTS AS POSSIBLE IN OUR NORTH CAROLINA FACILITY. MOST IMPORTANTLY, WE ARE CONFIDENT THAT ONCE YOU USE TIMBER WOLF FOREST PRODUCTS YOU WILL SEE THAT BEING PART OF OUR FAMILY HAS ITS' BENEFITS. WE HAVE NO GREATER COMMITMENT THAN THE LUTIMATE SATISFACTION OF OUR CUSTOMERS.


"Leading the Pack"


CUSTOM WORK CAPABILITIES



Timber Wolf Forest Products realizes that needs vary as much as personalities. Often times you find the part, but need it in a different size or species. Regardless of how simple or how complex your need, Timber Wolf is your one stop custom shop. Our expertise is here for your service. With no minimum quantities, Timber Wolf makes the custom experience easy. From your verbal description, picture, or hand drawing, we will render a professional drawing for your approval. From there we build the tooling, run the parts, and deliver the finished parts to your door. From design to delivery Timber Wolf can handle the job. While we offer more than 1,100+ items, we recognize that custom is a necessity for some jobs.







RAWING



ELIVERY

"Leading the Pack" NEW PRODUCTS 606



Page 96

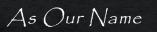
Page 73

Page 88

Page 56

As Unique







New Products





Page 57

Page 86

Page 58

Page 77



"Deadury" New Products 6.6

The Helix Collection



36" Helix Kitchen Island Legs Page 87



As Unique

18", 21" and 29" Helix Kitchen Island Legs

Page 124-126



<u>Helix Table Base and Bench Base</u>

Page 140

Phone: 877-504-WOLF



Helix Bun Feet Pages 147 and 151

8



SIMPLE BRACKETS



Plain Brackets Page 29



Scalloped Brackets Page 29



Cove Brackets Page 30



Lexington Brackets Page 30



Providence Brackets Page 31





Mission Brackets Page 32



Nantucket Brackets Page 33



Manchester Brackets Page 33

Product Reference PRODUCT GUIDE TRIM-TO-FIT HOOD & ISLAND CORBELS

As Unique



All Profiles for **Trim-To-Height Corbels** found on Pags 34-35

Bridge-To-Hutch Corbels



All Profiles for Bridge-To-Hutch Corbels found on Pages 36

Phone: 877-504-WOLF

As Our Name



Acanthus Corbels



CBL-VA Series Standard Profile Page 37



CBL-PA Series Low Profile





CBL-VA Series Low Profile Page 37

TRADITIONAL CORBELS



CBL-VT Series Page 45



CBL-PT Series Page 46



CBL-WC Series

Page 47

CBL-001 Series Page 46



CBL-VT Series Low Profile Page 45

www.TimberWolfForest.

Quick Reference PRODUCT GUIDE

Mission Corbels



"Leading the Pack"



CBL-VM Series Page 41 and 42

CBL-004 Series Page 44







As Unique

CBL-PM Series Page 42

CBL-VM Series Pages 41 and 42



CBL-PM Series Page 41

CBL-40 Series Page 40



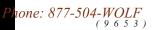
CBL-63-BPM Series Page 39



CBL-63-BWM Series Page 39

> **CBL-22HB** Series Page 41

TRANSITIONAL CORBELS





CBL-WC16 Series Pages 47

Quick Reference PRODUCT GUIDE



CARVED ONLAYS



Capital Appliques Page 48



Ornamental Onlays and Rossettes Page 48





Plynth Blocks Page50



All Scroll Onlays and Appliques Page 49 and 50



All Scroll Onlays and Appliques Page 49 and 50

FLOATING SHELVES



Floating Shelf Series Page 52 and 53

"Leading the Face PRODUCT GUIDE 26" St. 42" Let AND LEGG

As Unique



Phone: 877-504-WOLF

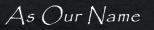


Deading the Pack Quick Reference PRODUCT GUIDE 36" & 42" Island Legs

As Unique














Pittsburgh Series Rochester Salem Santa Fe Savannah Roanoke Roosevelt **Series** Series Series Series Series Series 60000 45000 19000 32000 36000 20000 7000 Page 70 Page 71 Page 70 Pages 72 Page 73

Phone: 877-504-WOLF









Phone: 877-504-WOLF



www.TimberWolfForest.com

Truman

Series

HB1035

Page 107

Winston

Series

9000

Page 107




Traditional Round Bun Feet Pages 148, 150, 152, 153 and 154

Straight / Tapered Feet





Straight & Tapered Feet Pages 154-155



Ceading the Pack Quick Reference PRODUCT GUIDE

Pedestal Feet







Catheral Series Page 143



As Unique



Madera Series Page 144







Hollingsworth Series Page 145

Items offered in up to 16 species.

For prices and availability, please reference the price guide.

Phone: 877-504-WOLF

Quick Reference PRODUCT GUIDE Queen Anne Feet & Legs



QAB Series Page 111



QAN Series Pages 111



HB Series Pages 110



Assorted Queen Anne Feet Page 112 and 156



Phone: 877-504-WOLF

Quick Reference PRODUCT GUIDE

Furniture Legs



Madison Series Page 131

Series Pages 132-133

Series Pages 132-133

Series Page 134

Series Page 135

Savannah **Series** Page 136



As Unique

CORBELS, BRACKETS, APPLIQUES & ONLAYS





BRACKETS & OOD CORBELS 16"

	10	P) L/	NIN	Brad Brad	ar ckets
18"	Hood Corbel					
	Item No.	Tall	Deep	Wide	Description	
	BB-301-HC	18"	16"	3"	Hood Corbel	
	BB-401-HC	18"	16"	4 3/4 "	Hood Corbel	

1	Overhan				
	Bracket	t Tall	D	Wide	Description
	Item No. BB-001-OH	1all 10"	Deep 10"	1 3/4 "	Description Overhang
	BB-301-OH	10"	10"	3"	Overhang
	BB-401-OH	10"	10"	4 ³ /4 "	Overhang

Larg	ge Mea	lium	Small	Extra 2	Small Petite
	Item No.	Tall	Deep	Wide	Description
2	BB-001-L	12 7/ 8"	8"	1 ³ /4 "	Large
≥	BB-001-M	9 ⁵ /8"	6"	1 ³ /4 "	Medium
1-3/4" W	BB-001-S	8 ¹ /16"	5"	1 ³ /4 "	Small
1-3	BB-001-XS	6 ¹ /2"	4"	1 ³ /4 "	Extra Small
	BB-001-P	3"	1 ¹ /2"	1 ³ /4"	Petite
	BB-301-L	12 7/ 8"	8"	3"	Large
>	BB-301-M	9 5/ 8"	6"	3"	Medium
3" W	BB-301-S	8 ¹ /16"	5"	3"	Small
ŝ	BB-301-XS	6 ¹ /2"	4"	3"	Extra Small
	BB-301-P	3"	1 ¹ /2"	3"	Petite
2	BB-401-L	12 7/ 8"	8"	4 3/4 "	Large
≥	BB-401-M	9 5/ 8"	6"	4 3/4 "	Medium
4-3/4" W	BB-401-S	8 ¹ /16"	5"	4 3/4 "	Small
4-3	BB-401-XS	6 ¹ /2"	4"	4 3/4 "	Extra Small
	BB-401-P	3"	1 ¹ /2"	4 3/4 "	Petite

BB-001-M	9 5/ 8"	6"	1 ³ /4 "	Medium
BB-001-S	8 ¹ /16"	5"	1 ³ /4"	Small
BB-001-XS	6 ¹ /2"	4"	1 ³ /4 "	Extra Sma
BB-001-P	3"	1 ¹ /2"	1 ³ /4 "	Petite
BB-301-L	12 7⁄8 "	8"	3"	Large
BB-301-M	9 5/ 8"	6"	3"	Medium
BB-301-S	8 ¹ /16"	5"	3"	Small
BB-301-XS	6 ¹ /2"	4"	3"	Extra Sma
BB-301-P	3"	1 ¹ /2"	3"	Petite
BB-401-L	12 7/ 8"	8"	4 3/4 "	Large
BB-401-M	9 5/ 8"	6"	4 3/4 "	Medium
BB-401-S	8 ¹ /16"	5"	4 3/4 "	Small
BB-401-XS	6 ¹ /2"	4"	4 3/4 "	Extra Sma
BB-401-P	3"	1 ¹ /2"	4 3/4 "	Petite

Brackets

Bar

Scalloped

18"

Hood Corbel

16"

Item No.	Tall	Deep	Wide	Description
BB-302-HC	18"	16"	3"	Hood Corbel
BB-402-HC	18"	16"	4 ³ /4"	Hood Corbel

1	Overhan Bracke	ig t				
1912	Item No.	Tall	Deep	Wide	Description	5
-	BB-002-OH	10"	10"	1 ³ /4 "	Overhang	
	BB-302-OH	10"	10"	3"	Overhang	Ti
	BB-402-OH	10"	10"	4 3/4 "	Overhang	



Scan to shop Corbels and Brackets on YimberWolfForest.com

	1. 1. 9. 11
S	to Maks
	1
	-
	Large





	Item No.	Tall	Deep	Wide	Description
≥	BB-002-L	14 5/32 "	8"	1 ³ ⁄4"	Large
4"\	BB-002-M	10 5⁄8 "	5 1/2 "	1 ³ ⁄4″	Medium
3/	BB-002-S	9"	5"	1 ³ ⁄4"	Small
÷	BB-002-XS	7 ³ /16"	4"	1 3⁄4"	Extra Small
	BB-302-L	14 ⁵ /32"	8"	3"	Large
≥	BB-302-M	10 5/ 8"	5 1/2 "	3"	Medium
3"	BB-302-S	9"	5"	3"	Small
	BB-302-XS	7 ³ /16"	4"	3"	Extra Small
≥	BB-402-L	14 5/32 "	8"	4 3/4 "	Large
·4"	BB-402-M	10 5⁄8 "	5 1/2 "	4 3/4 "	Medium
4-3/	BB-402-S	9"	5"	4 ³ /4 "	Small
4	BB-402-XS	7 ³ /16"	4"	4 ³ /4 "	Extra Small

Small

Items offered in up to 16 species. For prices and availed

"Leading the Pack" BRACKETS & HOOD CORBELS



Overhan Bracke				
Item No.	Tall	Deep	Wide	Description
BB-003-OH	9 ³ /4"	9 ³ /4"	1 3/4 "	Overhang
BB-303-OH	9 ³ /4"	9 ³ /4"	3"	Overhang
BB-403-OH	9 ³ /4"	9 ³ /4"	4 3/4 "	Overhang

Bar	
Bracket	S







Large

Small

Extra Small

	Item No.	Tall	Deep	Wide	Description
≥	BB-003-L	12 5⁄8 "	8"	1 ³ /4"	Large
	BB-003-M	9 ¹ /2"	4 7/8"	1 ³ ⁄4″	Medium
-3/4"	BB-003-S	8"	5"	1 ³ /4"	Small
÷.	BB-003-XS	6 <mark>3/8</mark> "	4"	1 ³ /4"	Extra Small
	BB-303-L	12 5/ 8"	8"	3"	Large
≥	BB-303-M	9 ¹ /2"	4 7/8"	3"	Medium
3.	BB-303-S	8"	5"	3"	Small
	BB-303-XS	6 <mark>3/</mark> 8"	4"	3"	Extra Small
≷	BB-403-L	12 5/ 8"	8"	4 3/ 4 "	Large
	BB-403-M	9 ¹ /2"	4 7/8"	4 3/4 "	Medium
4-3/4"	BB-403-S	8"	5"	4 3/4 "	Small
4	BB-403-XS	6 ³ /8"	4"	4 3/4 "	Extra Small











Tall Deep Wide Description Item No. BB-004-L 12 3/4" 6 %16" 1 3/4" Large ≥ BB-004-M 9 ¹/2" 4 7/8" 1 3/4" Medium 1-3/4" BB-004-S 7 ¹/2" 4 ¹/4" 1 3/4" Small BB-004-XS 6 ¹/8" 3 ¹/2" 1 3/4 Extra Small BB-304-L 12 3/4 6 %16" 3" Large 9 ¹/2" 4 7/8" ≥ BB-304-M 3" Medium 3 BB-304-S 7 1/2" 4 ¹/4" 3" Small BB-304-XS 6 ¹/8" 3 **1/2**" 3" Extra Small 12 3/4" 4 3/4 " BB-404-L 6 %16" Large 4-3/4" W BB-404-M 9 ¹/2" 4 7/8" 4 3/4 " Medium 4 3/4 " BB-404-S 7 **1/2**" 4 ¹/4" Small BB-404-XS 6 ¹/8" 3 **1/2**" 4 3/4 " Extra Small

18"

Hood Corbel Tall Deep Wide Item No. Description

LEXINGTON

		1 1		
BB-304-HC	18"	16"	3"	Hood Corbel
BB-404-HC	18"	16"	4 ³ /4 "	Hood Corbel
-				

Overhang Bracket

16"

Item No.	Tall	Deep	Wide	Description
BB-004-OH	10"	10"	1 3/ 4 "	Overhang
BB-304-OH	10"	10"	3"	Overhang
BB-404-OH	10"	10"	4 3/ 4 "	Overhang




Scan to shop Corbels and Brackets on TimberWolfForest.com

hone: 877-504-WOLF

As Our Name





Overhang

18"

Bracket				
Item No.	Tall	Deep	Wide	Description
BB-005-OH	10"	10"	1 ³ ⁄4"	Overhang
BB-305-OH	10"	10"	3"	Overhang
BB-405-OH	10"	10"	4 ³ /4 "	Overhang

4 3/4"

10"

BB-406-OH 10"

Overhang

Bar	
Brackets	





As (

Extra Small

orbels,
orbe
eli
s,
В
Brackets
IC.
k€
ete
$\tilde{\mathbf{c}}$
X
\bigcirc
'n
, Brackets & Onla

	Item No.	Tall	Deep	Wide	Description
≥	BB-005-L	12 1/2 "	6 1/2"	1 3/4 "	Large
	BB-005-M	9 ^{9/} 16"	5"	1 ³ /4 "	Medium
-3/4"	BB-005-S	7 3/4"	4"	1 ³ /4 "	Small
÷	BB-005-XS	6 ⁵ ⁄16"	3 1/ 4"	1 ³ /4"	Extra Small
	BB-305-L	12 1⁄2 "	6 ¹ /2"	3"	Large
≥	BB-305-M	9 % 16"	5"	3"	Medium
3"	BB-305-S	7 3⁄4"	4"	3"	Small
	BB-305-XS	6 ⁵ ⁄16"	3 ¹ /4"	3"	Extra Small
≥	BB-405-L	12 1/2 "	6 ¹ /2"	4 3/4 "	Large
	BB-405-M	9 ^{9/} 16"	5"	4 3/4 "	Medium
.3/4"	BB-405-S	7 3⁄4"	4"	4 3/4 "	Small
4	BB-405-XS	6 ⁵ /16"	3 1/ 4"	4 3/4 "	Extra Small

6"

BB-406-XS

4-3/

4 3/4"

4"

	16"			RAI	FTSN	1AN	Bar Brackets	r	/	/		/	7
17	Hoo Corl							L	arge	Medium	Sma	· · · ·	Extra Small
	Item No.		Fall D	Deep Wi	ide Descr	iption			Item No.	Tall	Deep	Wide	Description
	BB-306-H	IC 1				Corbel		≥	BB-006-L	12"	8"	1 3/ 4"	Large
	BB-406-H	IC 1	18" '	16" 4 3	4" Hood	Corbel		/4"	BB-006-M	9"	6 ¹ /2"	1 3/ 4 "	Medium
'					Į			3/	BB-006-S	7 1/2 "	5"	1 ³ /4"	Small
and the second se								÷	BB-006-XS	6"	4"	1 3/ 4"	Extra Small
A LANGER DURA	-						4II		BB-306-L	12"	8"	3"	Large
	Ouar	han	a			- 19	SULT.	≷	BB-306-M	9"	6 ¹ /2"	3"	Medium
	Over Bra	nun ckoi	S			- R4		3.	BB-306-S	7 1/2 "	5"	3"	Small
	ый	cnei					C de la		BB-306-XS	6"	4"	3"	Extra Small
Ite	em No.	Tall	Deep	Wide	Description	Seen to a	hop Corbels	≥	BB-406-L	12"	8"	4 3/ 4 "	Large
BB-	006-OH	10"	10"	1 3⁄4"	Overhang		ackets on	Ĩ.	BB-406-M	9"	6 ¹ /2"	4 3/4"	Medium
BB-	306-OH	10"	10"	3"	Overhang		ackets on	372	BB-406-S	7 ¹ /2"	5"	4 3/4"	Small

Items offered in up to 16 species. For prices and availabi www.TimberWolfForest.

TimberWolfForest.co

Extra Small

As Unique

BRACKETS & HOOD CORBELS 600

ON

Bar Brackets

18"

		4	\mathcal{N}	ISSI	[
Y	Hood Corbel				
	T. 3.T	77.11		T . T. 1	L

16"

Item No.	Tall	Deep	Wide	Description
BB-308-HC	18"	16"	3"	Hood Corbel
BB-408-HC	18"	16"	4 3/4 "	Hood Corbel



Item No.	Tall	Deep	Wide	Description
BB-008-OH	10"	10"	1 ³ ⁄4"	Overhang
BB-308-OH	10"	10"	3"	Overhang
BB-408-OH	10"	10"	4 3/ 4 "	Overhang

kets		1		1	7
	Large	Medium	Small	Extra Sm	all Petite
	Item No.	Tall	Deep	Wide	Description
	BB-008-L	12"	8"	1 ³ ⁄4"	Large
≥	BB-008-M	9"	6 ¹ /2"	1 3/ 4 "	Medium
1-3/4" W	BB-008-S	7 ¹ /2"	5"	1 ³ ⁄4"	Small
1-3	BB-008-XS	6"	4"	1 3/4 "	Extra Small
	BB-008-P	3"	3"	1 ³ ⁄4"	Petite
	BB-308-L	12"	8"	3"	Large
>	BB-308-M	9"	6 ¹ /2"	3"	Medium
3" W	BB-308-S	7 ¹ /2"	5"	3"	Small
m	BB-308-XS	6"	4"	3"	Extra Small
	BB-308-P	3"	3"	3"	Petite
	BB-408-L	12"	8"	4 3/4 "	Large
3	BB-408-M	9"	6 ¹ /2"	4 3/4 "	Medium
4-3/4" W	BB-408-S	7 ¹ /2"	5"	4 3/4 "	Small
4-3	BB-408-XS	6"	4"	4 3/4 "	Extra Small
	BB-408-P	3"	3"	4 3/4 "	Petite



Scan to shop Corbels and Brackets on TimberWolfForest.com.

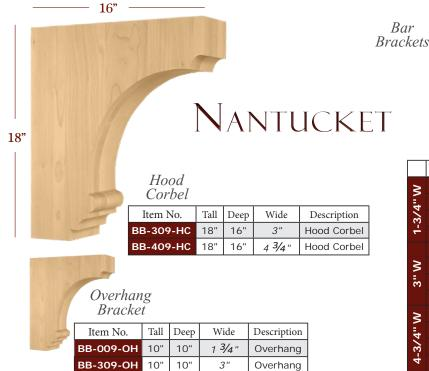


32

As Our Name



Brackets & OOD CORBELS



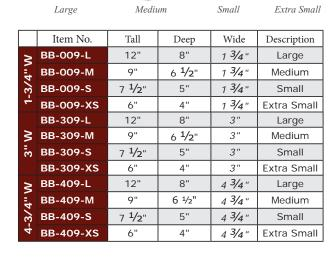
BB-409-OH

10"

10"


4 3/4'

Overhang



	 — 16" —					
18"	Hood	N		NCI	HEST	Bar Brackets
	Corbel Item No.	Tall	Deep	Wide	Description	
	BB-310-HC	18"	16"	3"	Hood Corbel	
	BB-410-HC	18"	16"	4 3/4 "	Hood Corbel	

-	Overhan Bracke	g t			
	Item No.	Tall	Deep	Wide	Description
	BB-010-OH	10"	10"	1 ³ ⁄4″	Overhang
	BB-310-OH	10"	10"	3"	Overhang
	BB-410-OH	10"	10"	4 3/4 "	Overhang





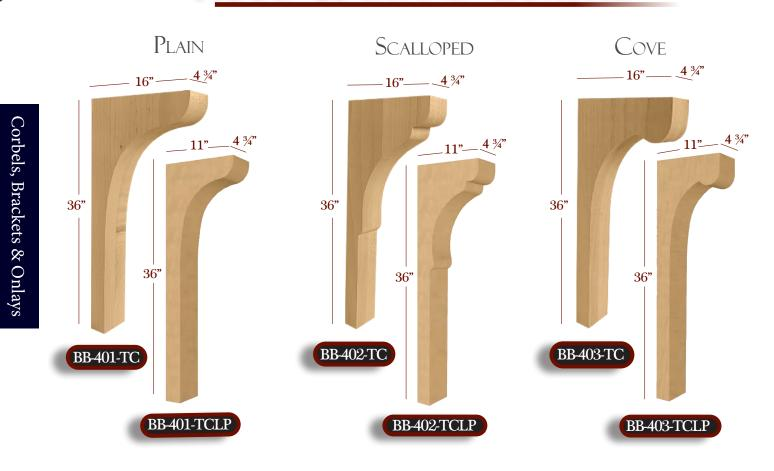
Small

	-				
	Item No.	Tall	Deep	Wide	Description
M	BB-010-L	12"	8"	1 ³ /4 "	Large
	BB-010-M	9"	6 ¹ /2"	1 ³ /4 "	Medium
1-3/4" W	BB-010-S	7 ¹ /2"	5"	1 ³ /4 "	Small
1-3	BB-010-XS	6"	4"	1 ³ ⁄4"	Extra Small
	BB-010-P	3"	3"	1 ³ /4"	Petite
	BB-310-L	12"	8"	3"	Large
>	BB-310-M	9"	6 ¹ /2"	3"	Medium
3" W	BB-310-S	7 ¹ /2"	5"	3"	Small
60	BB-310-XS	6"	4"	3"	Extra Small
	BB-310-P	3"	3"	3"	Petite
4-3/4" W	BB-410-L	12"	8"	4 3/ 4 "	Large
	BB-410-M	9"	6 ¹ /2"	4 3/4 "	Medium
	BB-410-S	7 ¹ /2"	5"	4 3/4 "	Small
	BB-410-XS	6"	4"	4 3/ 4 "	Extra Small
	BB-410-P	3"	3"	4 ³ /4 "	Petite

Items offered in up to 16 species. For prices and availabi

www.TimberWolfForest.

"Leading the Two TRIM TO HEIGHT HOOD & ISLAND CORBELS 6



Items offered in up to 16 species.

For prices and availability, please reference the price guide.





Item No.	Tall	Deep	Width	Description	
BB-401-TC	36"	16"	4 3/4 "	Trim to Fit Corbel	
BB-401-TCLP	36"	11"	4 3/4 "	Trim to Fit Corbel- Low Profile	
BB-402-TC	36"	16"	4 3/4 "	Trim to Fit Corbel	
BB-402-TCLP	36"	11"	4 3/4 "	Trim to Fit Corbel- Low Profile	
BB-403-TC	36"	16"	4 3/4 "	Trim to Fit Corbel	
BB-403-TCLP	36"	11"	4 3/4 "	Trim to Fit Corbel- Low Profile	
BB-404-TC	36"	16"	4 3/4 "	Trim to Fit Corbel	
BB-404-TCLP	36"	11"	4 3/4 "	Trim to Fit Corbel- Low Profile	
BB-405-TC	36"	16"	4 3/4 "	Trim to Fit Corbel	
BB-405-TCLP	36"	11"	4 3/4 "	Trim to Fit Corbel- Low Profile	
BB-406-TC	36"	16"	4 3/4 "	Trim to Fit Corbel	
BB-406-TCLP	36"	11"	4 3/4 "	Trim to Fit Corbel- Low Profile	
BB-408-TC	36"	16"	4 3/4 "	Trim to Fit Corbel	
BB-408-TCLP	36"	11"	4 3/4 "	Trim to Fit Corbel- Low Profile	
BB-409-TC	36"	16"	4 3/4 "	Trim to Fit Corbel	
BB-409-TCLP	36"	11"	4 3/4 "	Trim to Fit Corbel- Low Profile	
BB-410-TC	36"	16"	4 ³ ⁄4"	Trim to Fit Corbel	
BB-410-TCLP	36"	11"	4 ³ ⁄4″	Trim to Fit Corbel- Low Profile	

As Unique







Scalloped

Available in 1 3/4" Deep

Plain

Item No.	Tall	Deep	Wide
BB-101-BHC	18"	12"	1 ³ /4 "
BB-102-BHC	18"	12"	1 ³ /4 "
BB-103-BHC	18"	12"	1 ³ /4 "
BB-104-BHC	18"	12"	1 ³ /4 "
BB-105-BHC	18"	12"	1 ³ /4 "
BB-106-BHC	18"	12"	1 ³ ⁄4″
BB-108-BHC	18"	12"	1 3/ 4"
BB-109-BHC			
BB-110-BHC	18"	12"	1 3⁄4 "

Available in 3" Deep

COVE

Item No.	Tall	Deep	Wide
BB-301-BHC	18"	12"	3"
BB-302-BHC	18"	12"	3"
BB-303-BHC	18"	12"	3"
BB-304-BHC	18"	12"	3"
BB-305-BHC	18"	12"	3"
BB-306-BHC	18"	12"	3"
BB-308-BHC	18"	12"	3"
BB-309-BHC	18"	12"	3"
BB-310-BHC	18"	12"	3"

Phone: 877-504-WOLF



18"

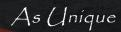
LEXINGTON



















CBL-PA3

CBL-PA2





CBL-PA5

CBL-PA6



Item No.	Tall	Deep	Wide
CBL-PA5	6"	1 ³ /8"	2 3⁄4"
CBL-PA6	8"	1 ¹ /2"	3 1/2 "
CBL-PA7	10"	1 3⁄4"	4 ¹ /2"
CBL-WC14	13"	9"	2 5/8"



hone: 877-504-WOLF



CBL-PA1

Item No.	em No. Tall		Wide
CBL-PA1	10"	5 1⁄4 "	4 ⁵ /8"
CBL-PA2	14"	7"	5"
CBL-PA3	22"	7 3⁄4"	6 ³ /4"



"Leading the Pack"



www.TimberWolfForest.com



Phone: 877-504-*WOLF*



For prices and availability, please reference the price guide.



"Leading the Pack"





Item No.	Tall	Deep	Wide
CBL-PM8	7 1/2 "	5"	4 ¹ /2"
CBL-PM9	10 5⁄8 "	7"	5"
CBL-PM10	16 15/16 "	7 5⁄8"	6 ³ /4"

CBL-PM2

12"

9"

3"

hone:	877-504	4-	W	\mathcal{C})[F	7	
		(9	6	5	3)	

As Our Name	Corbe		5			Tunn Tunn	PROPUER
16"	Mission		C	NEW I	PRODU	CTS	
18" Hood Corbel Item No. Tall D	OLLOW B MANCHES eep Wide Description 6" 3 ¹ /4" Hood Corbel		Large		Mediur	n	Corbels, Brackets & Onlays
Overhang Bracket Item No. Tall BB-310-HB-OH 10"	Deep Wide Description 10" 3 1/4" Overhang	Item No. BB-310-HB-L BB-310-HB-M	Tall 12" 9"	Deep 8" 6 ¹ /2"	Wide 3 1/4 " 3 1/4 "	Description Large Medium	.ys

	Hollow Back		NEW	PRODU	TCTS
18"	Hood Corbel Item No. Tall Deep Wide Description BB-302-HB-HC 18" 16" 3 ¹ / ₄ " Hood Corbel Bar Brackets	Large		Mediu	n
	Overhang BB-302-HB	Tall -L 12"	Deep 8" 6 1/2"	Wide 3 1/4 " 3 1/4 "	Description Large Medium
	Bracket Deep Wide Description Item No. Tall Deep Wide Description BB-302-HB-OH 10" 10" 3 ¼ " Overhang				

-

Items offered in up to 16 species. For prices and availability, please reference the price guide. www.TimberWolfForest.com

" Lea	ding the Pack"		C				As	5 Uníque
				DRBEI Aission				
Corbole Brac					CBL-WC22A	5	C	
Late & Onlaws	CBL-WC22-XI		CBL-WC22	CBL-WC22-N	1			
	Item No. CBL-WC22-S CBL-WC22-M CBL-WC22 CBL-WC22-XL CBL-WC23-S CBL-WC23-M CBL-WC23-L	Tall Deep 6 3/4" 4 1/2" 10" 7" 14" 6" 18" 12" 6" 2 3/4" 10" 7" 14" 6	Wide 2" 3" 4 1/2" 3" 5" 5"	CBL-WC23-S	CBL-WC2	23-M	CBL-WC23	L
					CBL-004-M	CBL-004-S	CBL-004	4-XS
	CBL-004-X	L	CBL	004-L			Tall Deep 22" 12" 14" 8 ¼2" 10" 6" 7 ¼2" 4 ¼2"	Wide 4 3/4" 3" 3" 3"
14			Pho	ne: 877-504-WOLF (9653)	CBL-004-XS	5" 3"	3"

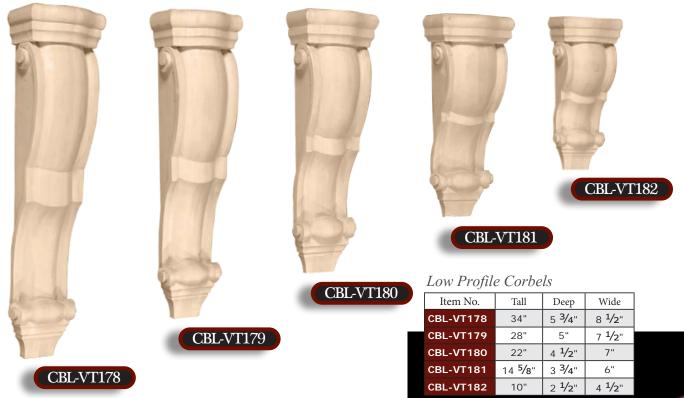
Corbels, Brackets & Onlays

As Our Name



CORBELS TRADITIONAL

			CBL-VT15 Standar		-VT174		L-VT170
ST D			Item N	o. Tall	Deep	Wide	
SI D	Com	CBL-VT	L59 СВL-VT1	49 42"	9"	8 ¹ /2"	
		_	CBL-VT1		8"	7 ¹ /2"	
The second second			CBL-VT1		7 1/2"	7"	
	CBI	L-VT153	CBL-VT1		7"	5 7/8 "	
			CBL-VT1		5 3/ 4"	5"	
CBL	-VT149		CBL-VT1	70 10 ¹ /2"	5"	3 7/8"	







"Leading the Pack"

CBL-PT3







CBL-PT5

Item No.	Tall	Deep	Wide
CBL-PT3	22"	7 5/ 8"	6 ³ /4"
CBL-PT2	14"	6 ³ /4"	5"
CBL-PT1	10"	5"	4 ¹ /2"
CBL-PT5	4 ¹ /4"	1 ³ ⁄4"	2 7/ 8"

Item No.	Tall	Deep	Wide
CBL-001-S	6 ³ /4"	3 3/ 4"	3 1/2 "
CBL-001-M	10"	5"	5"
CBL-001-L	14"	7"	5 1/ 4"
CBL-WC13	9 ³ /4"	5 5/8 "	4 ¹ /2"
CBL-PT4	13"	7 3⁄4"	3 3/ 8"





CBL-WC13

Phone: 877-504-WOLF

CBL-PT4







	11			
		N		
1			1	
ł				
di.				
1				
8	7			

Item No.	Description	Tall	Deep	Wide
CBL-WC12-SLP	Plain	8"	3 3/ 4"	2 3/ 4"
CBL-WC12F	Fluted	12"	6 ¹ /2"	3"
CBL-WC12	Plain	12"	6 ¹ /2"	3"
CBL-WC12-4.5	Plain	12"	6 ¹ /2"	4 ¹ /2"
CBL-WC12-5.75	Plain	12"	6 ¹ /2"	5 3/ 4"
CBL-202-FC	Plain	35"	6"	6 ¹ /2"



CBL-WC12-SLP







TRANSITIONAL



"Leading the Pack" Appliques & Capitals 600

As Unique













Item No.	Tall	Deep	Wide
ONL-1L-36	7 1/2 "	⁷ /8"	36"
ONL-1M-24	5"	3⁄4"	24"
ONL-1S-20	4"	3⁄4"	20"







Item No.	Tall	Deep	Wide
ONL-2L-36	7 1/2" 7/8"		36"
ONL-2M-24	5"	3⁄4"	24"
ONL-2S-20	4 ¹ /4"	3/4"	20"

Items offered in up to 16 species. For prices and availability, please reference the price guide www.TimberWolfForest.com



Item No.	Tall	Deep	Wide	
ONL-V156	4 ¹ /4"	7/16"	17 5⁄8 "	
ONL-V182	2 3/ 4"	5/8"	7 ¹ /2"	

* Sold as a pair - measurements given are per piece

TW-R8		C			
Item No. Tall Deep Wide					
TW-R8 3 ³/4" 1" 3 ³/4"		- A			Scan to shop Onlays and Plinth Blocks TimberWolfForest.com
	Item No.	Tall	Deep	Wide	1 mber wom orest.com
	TW-PB9	7"	1"	3 3/4"	

Phone: 877-504-WOLF



Custom Work Capabilities

Timber Wolf Forest Products realizes that needs vary as much as personalities. Often times you find the part, but need it in a different size or species. Regardless of how simple or how complex your need, Timber Wolf is your one stop custom shop. Our expertise is here for your service. With no minimum quantities, Timber Wolf makes the custom experience easy.



"Leading The FLOATING SHELF SYSTEM



Timber Wolf Forest Products is pleased to introduce our new Floating Shelf System.

As Unique





Phone: 877-504-WOLF

As Our Name

D.

Washers


Е.

FLOATING SHELF SERIES







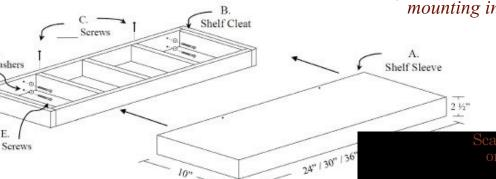


Item No.	Width	Deep	Thickness
FS-24-10	24"	10"	2 ¹ /2"
FS-30-10	30"	10"	2 1/2 "
FS-36-10	36"	10"	2 ¹ /2"
FS-42-10	42"	10"	2 1/2 "
FS-48-10	48"	10"	2 ¹ /2"
FS-54-10	54"	10"	2 ¹ /2"

Floating Shelves are available in the following species:

•Maple	•Red Oak
•Walnut	•White Oak
•Cherry	•Wormy Maple
•Quarter Sa	wn White Oak

Floating Shelf comes with hardware and mounting instructions.





Scan to shop Floating Shelves

"Jund" 36" & 42" LEGS & POSTS

Phone: 877-504-WOLF

Featured Island Leg: ISL8500R

As Unique

Kitchen Island Legs



Round Profile Legs Pages 56 - 78 Square Profile Legs Pages 79 - 100



NEW PRODUCTS

New Island Legs can be found on pages: 56, 57, 58, 73, 77, 86, 87, 88, 90, 96 and 97



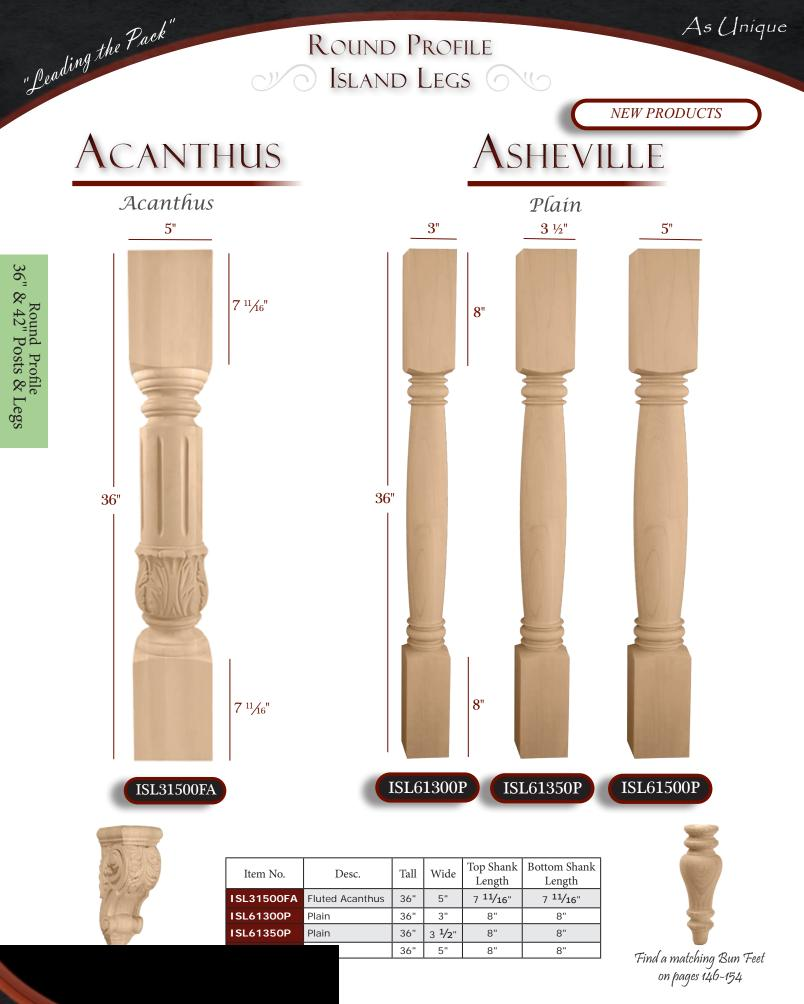
Scan to shop Kitchen Island Legs on TimberWolfForest.com



www.TimberWolfForest.con

Featured Island Leg: ISL99500P

55



Phone: 877-504-WOLF






Find a matching Bun Feet on pages 146-154

Item No.	Desc.	Tall	Wide	Top Shank Lengt
ISL59300P	Plain	36"	3"	7 %16"
ISL59350P	Plain	36"	3 1/2 "	7 %16"
ISL59500P	Plain	36"	5"	7 %16"
ISL24300P	Plain	36"	3"	6"
ISL24350P	Plain	36"	3 1/2"	6"
ISL24375P	Plain	36'		
ISL24500P	Plain	36'		

7 9/16" 7 9/16" 7 9/16" 6"



Phone: 877-504-WOLF

Find a matching Bun Feet on pages 146-154 As Our Name

Round Profile Island Legs 66 EMPIRE

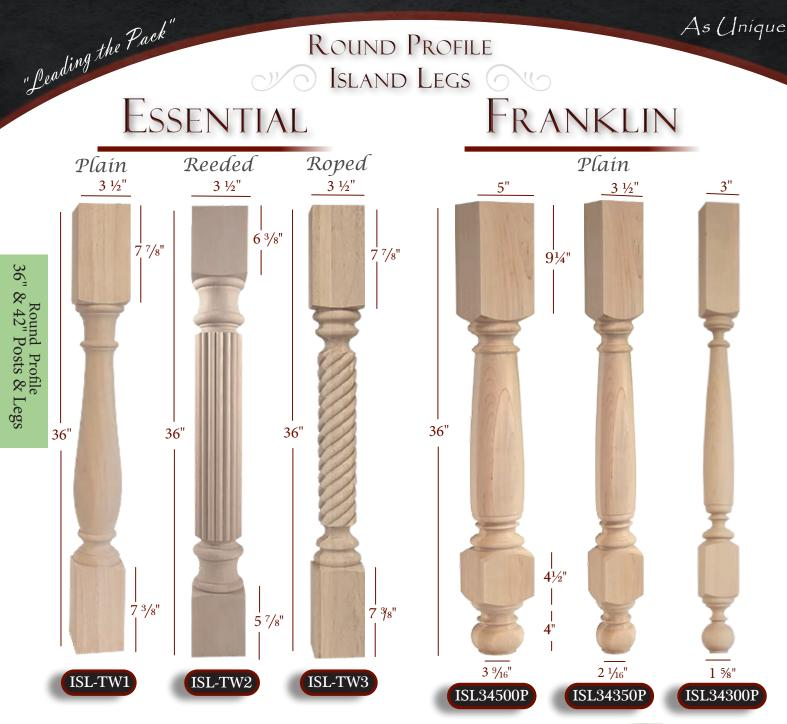




For prices and av

www.TimberWolfForest.

59



Item No.	Desc.	Tall	Wide	Top Shank Length	Bottom Shank Length	Block	Toe
ISL-TW1-3	Plain	36"	3"	7 7/8"	7 3/8"	N/A	N/A
ISL-TW1	Plain	36"	3 1/2 "	7 7/8"	7 3/8"	N/A	N/A
ISL-TW1-5	Plain	36"	5"	7 7/8"	7 3/8"	N/A	N/A
ISL-TW2-3	Reeded	36"	3"	6 ³ /8"	5 7/8 "	N/A	N/A
ISL-TW2	Reeded	36"	3 1/2 "	6 <mark>3/8</mark> "	5 7/8 "	N/A	N/A
ISL-TW2-5	Reeded	36"	5"	6 <mark>3/8</mark> "	5- 7/8 "	N/A	N/A
ISL-TW3-3	Roped	36"	3	7 7/8"	7 3/8"	N/A	N/A
ISL-TW3	Roped	36"	3 1/2 "	7 7/8"	7 3/8"	N/A	N/A
ISL-TW3-5	Roped	36"	5"	7 7/8"	7 3/8"	N/A	N/A
		1	I		N/A	4 ¹ /2"	1 5/8"
					N/A	4 ¹ /2"	2 ¹ /16"
					N/A	4 ¹ /2"	3 %16"

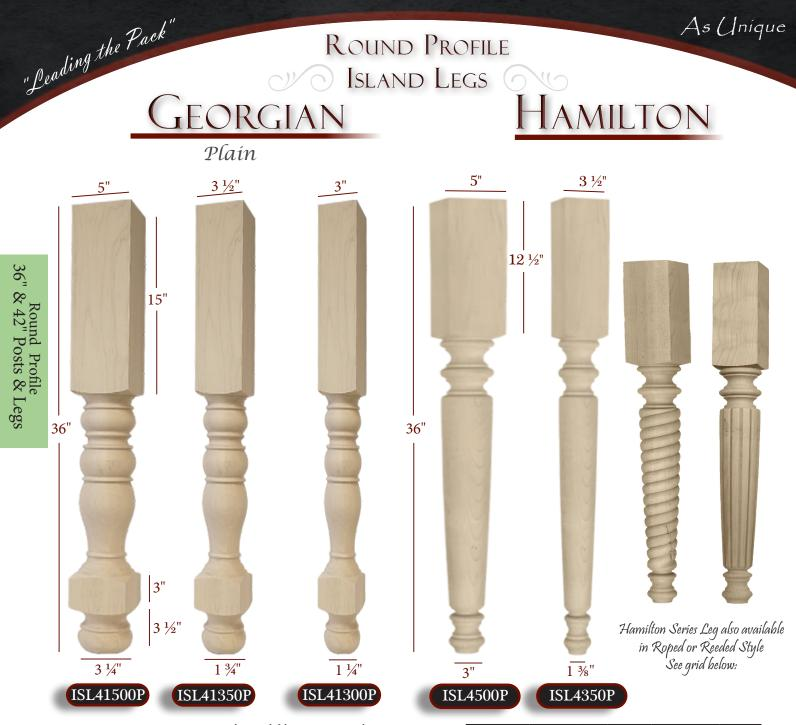
88

Find a matching Bun Feet on pages 146-154



Phone: 877-504-WOLF





Georgian Series Leg also available in Vanity Style See grid below and page 118
See and below and page 118
See grin below what page 110

Item No.	Desc.	Tall	Wide	Top Shank Length	Block	Тое
HB41300P	Plain	36"	3"	22"	2"	1 ³ ⁄4"
HB41350P	Plain	36"	3 1/2 "	22"	2"	2 1/ 4"
HB41500P	Plain	36"	5"	22"	2"	3 1/ 4"
ISL41300P	Plain	36"	3"	15"	3"	1 ¹ /4"
ISL41350P	Plain	36"	3 1/2 "	15"	3"	1 ³ ⁄4"
ISL41500P	Plain	36"	5"	15"	3"	3 ¹ /4"

Scan QR code to shop Kitchen Island Legs on TimberWolfForest.com



Item No.	Desc.	Tall	Wide	Top Shank Length	Тое
ISL4300E	Reeded	36"	3"	12 1⁄2 "	1"
ISL4350E	Reeded	36"	3 1/2 "	12 1⁄2 "	1 3⁄8"
ISL4500E	Reeded	36"	5"	12 1⁄2 "	3"
ISL4300P	Plain	36"	3"	12 1⁄2 "	1"
ISL4350P	Plain	36"	3 1/2 "	12 ½ "	1 3⁄8"
ISL4500P	Plain	36"	5"	12 1⁄2 "	3"
ISL4300R	Roped	36"	3"	12 ½ "	1"
ISL4350R	Roped	36"	3 1/2 "	12 1⁄2 "	1 ³ /8"
ISL4500R	Roped	36"	5"	12 1⁄2 "	3"



Find a matching Bun Feet on pages 146-154



"]	leading t	the Pa	ck"		Ś		ound Islane)			As Uníque
	_				SWI	V			Ken	JN	ED	Y	
		5"	_	Plaír	1 <u> </u>	_		2 3/4"	Round '	Тар	ered 4 ¾		\bigcirc
36" & 42" Posts & Legs	36"	3 ½" SL1500	P	4"			36		2 ¹ /4" ISL503501	RT	3 ½ ISL5047	"	Top View: Kennedy Posts are fully round
ſ					available in see page 127		, [Item No.	Desc.	Tall	Wide	Toe]
	Item No.	Desc.	Tall	Wide	Top Shank Length	Toe		ISL50275RT	Round Taper	36"	2 ³ /4"	1 1/2"	-

Item No.	Desc.	Tall	Wide	Top Shank Length	Toe
ISL1375P	Plain	36"	3 3/ 4"	14"	2 1/8 "
ISL1500P	Plain	36"	5"	14"	3 1⁄8 "





ISL50350RT

ISL50475RT

Assorted Ferrules for Legs Timber Wolf offers assorted ferrules that fit many of our legs. Call our office for more information

3 ¹/2"

4 3⁄4"

36"

36"

Round Taper

Round Taper

2 **1/**4"

3 **1/2**"

Phone: 877-504-WOLF

As Our Name

Round Profile Island Legs 66 KIMERICK



Find a matching Bun Feet on pages 146-154

Items offered in up to 16 species. For prices and availability, please reference the price guide.

Item No.	Desc.	Tall	Wide	Top Shank Length	Bottom Shank Length
BAR30300E	Reeded	42"	3"	6 ³ /4"	6"
BAR30300P	Plain	42"	3"	6 ³ /4"	6"
BAR30350E	Reeded	42"	3 ¹ /2"	6 ³ /4"	6"
BAR30350P	Plain	42"	3 1/2 "	6 ³ /4"	6"
BAR30500E	Reeded	42"	5"	6 ³ /4"	6"
BAR30500P	Plain	42"	5"	6 ³ /4"	6"
ISL30300E	Reeded	36"	3"	6 ³ /4"	6"
ISL30300P	Plain	36"	3"	6 ³ /4"	6"
ISL30350E	Reeded	36"	3 1/2 "	6 ³ /4"	6"
ISL30350P	Plain	36"	3 1/2 "	6 ³ /4"	6"
ISL30500E	Reeded	36"	5"	6 ³ /4"	6"
ISL30500P	Plain	36"	5"	6 ³ /4"	6"

www.TimberWolfForest.com


As (

Round Profile



Round Profile 36" & 42" Posts & Legs

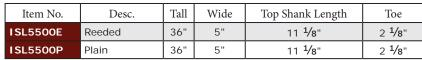
"Leading the Pack"





As Unique

Kingston Series Legs available in 29" lengths see page 127






Scan to shop Kitchen Island Legs on TimberWolfForest.com

Phone: 877-504-WOLF (9 6 5 3)





Item No.	Tall	Wide	Top Shank Length	Тое
ISL38350P	36"	3 1/2 "	6 ¹ /2"	1 ¹ /4"
ISL38500P	36"	5"	6 ¹ /2"	2 ³ ⁄4"



Find a matching Bun Feet on pages 146-154


Lincoln legs	aiso avanaisie in 29	, 21 , 10	na 19 /2 1	engins. See pages 12	0-130,
Item No.	Desc.	Tall	Wide	Top Shank Length	Тое
ISL6300D	Diamond	36"	3"	13"	1 3⁄4"
ISL6300E	Reeded	36"	3"	13"	1 3⁄4"
ISL6300P	Plain	36"	3"	13"	1 3⁄4"
ISL6300F	Fluted	36"	3"	13"	1 3⁄4"
ISL6375D	Diamond	36"	3 3/ 4"	13"	2 1/2 "
ISL6375E	Reeded	36"	3 3/ 4"	13"	2 1/2 "
ISL6375P	Plain	36"	3 3/ 4"	13"	2 1/2 "
ISL6375F	Fluted	36"	3 3/ 4"	13"	2 1/2 "
ISL6500D	Diamond	36"	5"	13"	3 ¹ /4"
ISL6500E	Reeded	36"	5"	13"	3 1/ 4"
ISL6500P	Plain	36"	5"	13"	3 1/ 4"
ISL6500F	Fluted	36"	5"	13"	3 ¹ /4"

Round Profile

MADISON

Madison legs also available in 29" lengths. See pages 131.

		ison legs also at I			Top Shank	Bottom Shank
	Item No.	Desc.	Tall	Wide	Length	Length
	BAR8300D	Diamond	42"	3"	8"	6 3/4"
	BAR8350D	Diamond	42"	3 1/2 "	8"	6 3/4"
7	BAR8375D	Diamond	42"	3 3⁄4"	8"	6 3/4"
Diamond	BAR8500D	Diamond	42"	5"	8"	6 ³ /4"
Jiam	ISL8300D	Diamond	36"	3"	8"	6 3/4"
	ISL8350D	Diamond	36"	3 1/2 "	8"	6 ³ /4"
	ISL8375D	Diamond	36"	3 3/4"	8"	6 ³ /4"
	ISL8500D	Diamond	36"	5"	8"	6 ³ /4"
	BAR8300E	Reeded	42"	3"	8"	6 ³ /4"
	BAR8350E	Reeded	42"	3 ¹ /2"	8"	6 ³ /4"
	BAR8375E	Reeded	42"	3 3/ 4"	8"	6 ³ /4"
ded	BAR8500E	Reeded	42"	5"	8"	6 ³ /4"
Reedec	ISL8300E	Reeded	36"	3"	8"	6 ³ /4"
	ISL8350E	Reeded	36"	3 1/2 "	8"	6 ³ /4"
	ISL8375E	Reeded	36"	3 3/4"	8"	6 ³ /4"
	ISL8500E	Reeded	36"	5"	8"	6 ³ /4"
	BAR8300F	Fluted	42"	3"	8"	6 ³ /4"
	BAR8350F	Fluted	42"	3 ¹ /2"	8"	6 ³ /4"
	BAR8375F	Fluted	42"	3 3⁄4"	8"	6 ³ /4"
Fluted	BAR8500F	Fluted	42"	5"	8"	6 ³ /4"
Flu	ISL8300F	Fluted	36"	3"	8"	6 ³ /4"
	ISL8350F	Fluted	36"	3 1/2 "	8"	6 ³ /4"
	ISL8375F	Fluted	36"	3 3⁄4"	8"	6 ³ /4"
	ISL8500F	Fluted	36"	5"	8"	6 ³ /4"
	BAR8300P	Plain	42"	3"	8"	6 ³ /4"
	BAR8350P	Plain	42"	3 1/2 "	8"	6 ³ /4"
	BAR8375P	Plain	42"	3 3⁄4"	8"	6 3⁄4"
Plain	BAR8500P	Plain	42"	5"	8"	6 3⁄4"
Ы	ISL8300P	Plain	36"	3"	8"	6 3⁄4"
	ISL8350P	Plain	36"	3 ¹ /2"	8"	6 3⁄4"
	ISL8375P	Plain	36"	3 3⁄4"	8"	6 3/4"
	ISL8500P	Plain	36"	5"	8"	6 3/4"
	BAR8300R	Roped	42"	3"	8"	6 3/4"
	BAR8350R	Roped	42"	3 1/2 "	8	6 3/4"
	BAR8375R	Roped	42"	3 3⁄4"	8"	6 3/4"
Roped	BAR8500R	Roped	42"	5"	8"	6 3/4"
Ro	ISL8300R	Roped	36"	3"	8"	6 3/4"
	ISL8350R	Roped	36"	3 ¹ /2"	8"	6 3⁄4"
	ISL8375R	Roped	36"	3 3/ 4"	8"	6 3⁄4"
	ISL8500R	Roped	36"	5"	8"	6 3⁄4"



36"

6 3/4"

BAR8300R

6 3⁄4"

ISL8375D

As Unique

42"

"Leading the Pack"



Item No.	Desc.	Tall	Wide	Top Shank Length	Toe
ISL11375F	Fluted	36"	3 3⁄4"	13"	1 ¹ /2"
ISL11375P	Plain	36"	3 3⁄4"	13"	1 ¹ /2"
ISL11500F	Fluted	36"	5"	13"	2 ⁵ /8"
ISL11500P	Plain	36"	5"	13"	2 5/8"
		,		1	
ISL45300P	Plain	36"	3"	15 5⁄8 "	2 ¹ /2"
ISL45350P	Plain	36"	3 1/2 "	15 5⁄8 "	3"
I SL45375P	Plain	36"	3 3⁄4"	15 5/ 8"	3 ¹ /4"
I SL45500P	Plain	36"	5"	15 5⁄8 "	4 ¹ /2"



Scan to shop Kitchen Island Legs on TimberWolfForest.com



Round Profile

Rochester 1

"Leading the Pack"





Item No.	Desc.	Tall	w	Vide		Shank ngth	Bottom Shank Length	
ISL32500P	Plain	36"	ļ	5"	7	5/8"	6"	
Item No.	Desc.	Т	all	W	'ide	Top S	Shank Length	Toe
ISL36300P	Plain	3	36"		3"		9 ¹ /2"	1 ¹ /2"
ISL36350P	Plain	3	36" 3		1/2"		9 ¹ /2"	2"
ISL36500P	Plain	3	6"	ļ	5"		9 ¹ /2"	3 1/2 "

Items offered in up to 16 species.

For prices and availability, please reference the price guide.




Find a matching Bun Feet on pages 146-154

Phone: 877-504-WOLF





As Unique





B B B

в

в

B B

15

Salem Island legs	are also available in 36	"& 42" lengths.
J	See grid below:	J J

			See gin			
Item No.	Desc.	Tall	Wide	Top Shank Length	Block	Toe
AR19300F	Fluted	42"	3"	12"	2 3/4"	1 3⁄4"
AR19300P	Plain	42"	3"	12"	2 3/ 4"	1 3⁄4"
AR19350F	Fluted	42"	3 1/2 "	12"	2 3/4"	2 ¹ /4"
AR19350P	Plain	42"	3 1/2 "	12"	2 3⁄4"	2 1/ 4"
AR19375F	Fluted	42"	3 3⁄4"	12"	2 ³ /4"	2 1/2 "
AR19375P	Plain	42"	3 3⁄4"	12"	2 3⁄4"	2 1/2 "
AR19500F	Fluted	42"	5"	12"	2 3⁄4"	3 1/2 "
AR19500P	Plain	42"	5"	12"	2 3⁄4"	3 1/2 "
SL19300F	Fluted	36"	3"	8"	2 3⁄4"	1 3⁄4"
SL19300P	Plain	36"	3"	8"	2 3⁄4"	1 3⁄4"
SL19350F	Fluted	36"	3 1/2 "	8"	2 3⁄4"	2 ¹ /4"
SL19350P	Plain	36"	3 1/2 "	8"	2 3⁄4"	2 1/ 4"
SL19375F	Fluted	36"	3 3⁄4"	8"	2 3⁄4"	2 1/2 "
SL19375P	Plain	36"	3 3/ 4"	8"	2 ³ /4"	2 ¹ /2"
SL19500F	Fluted	36"	5"	8"	2 3/ 4"	3 1/2 "
SL19500P	Plain	36"	5"	8"		



Find a matching Bun Feet on pages 146-154

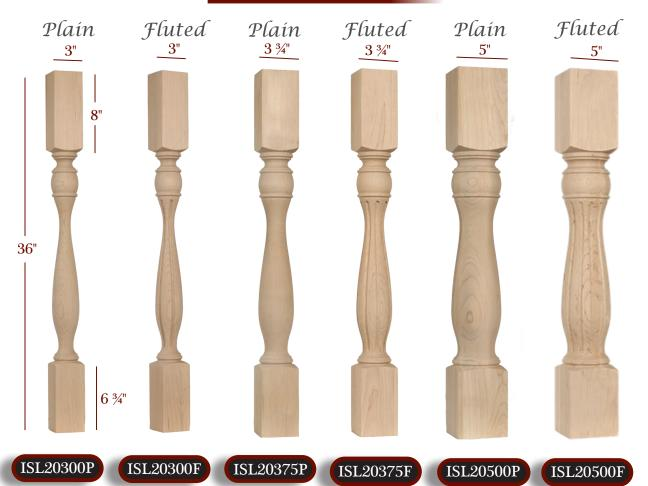


Scan to shop Kitchen Island Legs on

www.TimberWolfForest.com

Round Profile Island Legs

Santa Fe



Phone: 877-504-WOLF (9 6 5 3)

Santa Fe Island legs are also available in 36" and 42" lengths. see grid below:
see gria below;

see grin welow:									
Item No.	Desc.	Tall	Wide	Top Shank Length	Bottom Shank Length				
BAR20300F	Fluted	42"	3"	12"	6 ³ /4"				
BAR20300P	Plain	42"	3"	12"	6 ³ /4"				
BAR20350F	Fluted	42"	3 1/2 "	12"	6 ³ /4"				
BAR20350P	Plain	42"	3 1/2 "	12"	6 ³ /4"				
BAR20375F	Fluted	42"	3 3/ 4"	12"	6 ³ /4"				
BAR20375P	Plain	42"	3 3⁄4"	12"	6 ³ /4"				
BAR20500F	Fluted	42"	5"	12"	6 ³ /4"				
BAR20500P	Plain	42"	5"	12"	6 ³ /4"				
ISL20300F	Fluted	36"	3"	8"	6 ³ /4"				
ISL20300P	Plain	36"	3"	8"	6 ³ /4"				
ISL20350F	Fluted	36"	3 1/2 "	8"	6 ³ /4"				
ISL20350P	Plain	36"	3 1/2 "	8"	6 ³ /4"				
ISL20375F	Fluted	36"	3 3/ 4"	8"	6 ³ /4"				
ISL20375P	Plain	36"	3 3/ 4"	8"	6 ³ /4"				
ISL20500F	Fluted	36"	5"	8"	6 ³ /4"				
ISL20500P	Plain	36"	5"	8"	6 ³ /4"				



As Unique

ISL20375P & ISL20500P Shown in Picture

Round Profile 36" & 42" Posts & Legs

"Leading the Pack"



see page 136

Item No.	Desc.	Tall	Wide Top Shank Length		Тое
ISL7375E	Reeded	36"	3 3⁄4"	12"	1 ⁵ /8"
ISL7375P	Plain	36"	3 3/ 4"	12"	1 ⁵ ⁄8"
ISL7500E	Reeded	36"	5"	12"	2 ³ ⁄4"
ISL7500P	Plain	36"	5"	12"	2 ³ ⁄4"




Find a matching Bun Feet on pages 146-154 ISL51350-HBT-R

ISL51475-HBT-L

Solomon leg d	also available in	left and right tw	rist stules. Se	ee arid below:
2010111011 1009 0			150 500 1051 00	

	•	-			
Item No.	Desc.	Tall	Wide	Top Shank Length	Bottom Shank Length
ISL51350-HBT-R	Hollow Barley Twist	36"	3 1/2 "	6"	6"
ISL51350-HBT-L	Hollow Barley Twist	36"	3 1/2 "	6"	6"
ISL51475-HBT-R	Hollow Barley Twist	36"	4 3⁄4"	6"	6"
ISL51475-HBT-L	Hollow Barley Twist	36"	4 ³ ⁄4"	6"	6"

Round Profile



Also part number

	 < 1 I	135	
I -	 J T ($J_{J_{i}}$,

Item No.	Tall	Wide	Top Shank Length
ISL42350P	36"	3 1/2 "	26 ¹ /4"
ISL42500P	36"	5"	26 ¹ /4"



Kitchen Island Legs on TimberWolfForest.com

Custom Work Capabilities

As Unique

Timber Wolf Forest Products realizes that needs vary as much as personalities. Often times you find the part, but need it in a different size or species. Regardless of how simple or how complex your need, Timber Wolf is your one stop custom shop for custom components.




Orders over \$200 ship FREE in the continental United States.

Phone: 877-504-WOLF

"Leading the Pack"

Round Profile Island Legs 66 VICTORIA

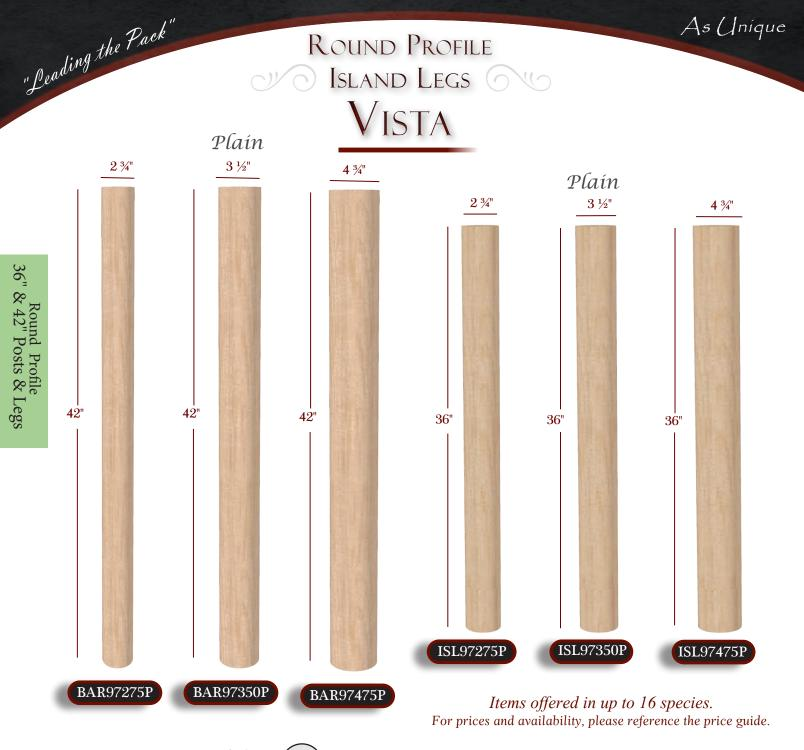






Victoria Island Legs available in widths of 3-3/4" or 5" Milling Available on top turned section: Fluted, Roped, or Plain Milling Available on bottom turned section: Fluted or Plain See grid below:

		ju gi n	N DEIOW;		
Item No.	Desc.	Tall	Wide	Top Shank Length	Bottom Shank Length
BAR15375FF	Fluted/Fluted	42"	3 3/ 4"	8"	5 15/16 "
BAR15500FF	Fluted/Fluted	42"	5"	8"	5 15/16 "
ISL15375FF	Fluted/Fluted	36"	3 3/ 4"	5 15/16 "	5 15/16 "
ISL15500FF	Fluted/Fluted	36"	5"	5 15/16 "	5 15/16 "
BAR15375FP	Fluted/Plain	42"	3 3/ 4"	8"	5 15/16 "
BAR15500FP	Fluted/Plain	42"	5"	8"	5 15/16 "
ISL15375FP	Fluted/Plain	36"	3 3/ 4"	5 15/16 "	5 15/16 "
ISL15500FP	Fluted/Plain	36"	5"	5 15/16 "	5 15/16 "
BAR15375RP	Roped/Plain	42"	3 3/ 4"	8"	5 15/16 "
BAR15500RP	Roped/Plain	42"	5"	8"	5 15/16 "
ISL15375RP	Roped/Plain	36"	3 3/ 4"	5 15/16 "	5 15/16 "
ISL15500RP	Roped/Plain	36"	5"	5 15/16 "	5 15/16 "
BAR15300PF	Plain/Fluted	42"	3"	8"	5 15/16 "
BAR15375PF	Plain/Fluted	42"	3 3/ 4"	8"	5 15/16 "
BAR15500PF	Plain/Fluted	42"	5"	8"	5 15/16 "
ISL15300PF	Plain/Fluted	36"	3"	5 15/16 "	5 15/16 "
ISL15375PF	Plain/Fluted	36"	3 3/ 4"	5 15/16 "	5 15/16 "
ISL15500PF	Plain/Fluted	36"	5"	5 15/16 "	5 15/16 "
BAR15300PP	Plain/Plain	42"	3"	8"	5 15/16 "
BAR15375PP	Plain/Plain	42"	3 3/ 4"	8"	5 15/16 "
BAR15500PP	Plain/Plain	42"	5"	8"	5 15/16 "
ISL15300PP	Plain/Plain	36"	3"	5 15/16 "	5 15/16 "
ISL15375PP	Plain/Plain	36"	3 3/ 4"	5 15/ 16"	5 15/16 "
ISL15500PP	Plain/Plain	36"	5"	5 15/16 "	5 15/ 16"



Top View: Vista Posts are fully round


Item No.	Tall	Deep	Wide
BAR97275P	42"	2 3/4"	2 3/4"
BAR97350P	42"	3 1/2 "	3 1/2"
BAR97475P	42"	4 3/4"	4 3/4"
ISL97275P	36"	2 3⁄4"	2 3⁄4"
ISL97350P	36"	3 1/2 "	3 1/2"
ISL97475P	36"	4 3/4"	4 3/4"



Find a matching Bun Feet on pages 146-154



Scan to shop Kitchen Island Legs on TimberWolfForest.com



Item No.	Tall	Wide	Top Shank Length	Bottom Shank Length
ISL65350-CBT-L	36"	3 1/2 "	6"	6"
ISL65350-CBT-R	36"	3 1/2 "	6"	6"
ISL65475-CBT-L	36"	4 3⁄4"	6"	6"
ISL65475-CBT-R	36"	4 3⁄4"	6"	6"

Winston Series Legs are also available in 29" lengths. See page 139

I SL9500P 36" 5" 12" 2 3⁄4" 3 **1/2**" 1 3⁄4" HB9300P-36 36" 3" 22 **1/2**" 1 **1/2**" 1 3⁄4" 3 ¹/2" 22 **1/2**" HB9350P-36 36" 2" 3 3/4" 1 3/4" 2 ¹/4" HB9375P-36 36" 22 ¹/2" HB9500P-36 36" 5" 22 **1/2**" 1 3⁄4" 3 **1/2**'



Find a matching Bun Feet on pages 146-154



Round Profile

As Unique

Williamsburg



Phone: 877-504-WOLF

"Leading the Pack"

As Our Name

Square Profile Island Legs 60

Brunswick



Item No.	Tall	Wide	Top Shank Height	Bottom Shank Height
ISL47275CP	36"	2 3⁄4"	5"	6"
ISL47350CP	36"	3 1/2 "	5"	6"
ISL47475CP	36"	4 3⁄4"	5"	6"




Scan to shop Kitchen Island Legs on TimberWolfForest.com

As Unique

Branson

Plaín Square





"Leading the Pack"

Square Profile 36" & 42" Posts & Legs

> Scan to shop Kitchen Island Legs on TimberWolfForest.com

Item No.	Tall	Wide	Top Shank Length	Bottom Shank Length
ISL8300CP	36"	3"	8"	6 ³ /4"
ISL8350CP	36"	3 1/2 "	8"	6 ³ /4"
ISL8375CP	36"	3 3⁄4"	8"	6 ³ /4"
ISL8500CP	36"	5"	8"	6 ³ /4"
BAR8300CP	42"	3"	8"	6 ³ /4"
BAR8350CP	42"	3 1/2 "	8"	6 ³ /4"
BAR8375CP	42"	3 ³ ⁄4"	8"	6 ³ /4"
BAR8500CP	42"	5"	8"	6 ³ /4"



Item No.	Tall	Wide	Top Shank Length	Bottom Shank Length
ISL8300CF	36"	3"	8"	6 ³ /4"
ISL8350CF	36"	3 1/2 "	8"	6 ³ /4"
ISL8375CF	36"	3 3⁄4"	8"	6 ³ /4"
ISL8500CF	36"	5"	8"	6 ³ /4"
BAR8300CF	42"	3"	8"	6 ³ /4"
BAR8350CF	42"	3 1/2 "	8"	6 ³ /4"
BAR8375CF	42"	3 3/ 4"	8"	6 ³ /4"
BAR8500CF	42"	5"	8"	6 ³ /4"

BAR8500CF

As Unique



Item No.	Tall	Wide	Top Shank Length	Bottom Shank Length
ISL39275CC	36"	2 3/4"	8"	8"
ISL39350CC	36"	3 1/2 "	8"	8"
ISL39475CC	36"	4 3/4"	8"	8"



CHARLESTON



Charleston Series Legs are also available in 29" lengths. see page 114



Scan to shop Kitchen Island Legs on TimberWolfForest.com

Item No.	Tall	Width at Beads	Top Shank Length	Тое	Width of Top
ISL14275CP	36"	2 3⁄4"	8"	1 7/8"	2 3/8"
ISL14350CP	36"	3 <mark>3/</mark> 8"	8"	2 1/2 "	3"
ISL14475CP	36"	4 3/4"	8"	3 7/8"	4 3/8"
BAR14275CP	42"	2 3⁄4"	13 7⁄8 "	1 7/8"	2 3/ 8"
BAR14350CP	42"	3 3⁄8"	13 7⁄8 "	2 1/2 "	3"
BAR14475CP	CP 42" 4 3/ 4"		13 7⁄8 "	3 7/ 8"	4 3⁄8"

Cosmo

4 Sided 4 Sided 2 Síded 4 Síded 2 Síded 2 Síded Taper Taper Taper Taper Taper Taper $2\frac{3}{4}$ " $2\frac{3}{4}$ $3\frac{1}{2}$ " 3 ¾ 3 ¾" 3 ½" 10" 12"10" 10" 12" 10" 36" 36" 36" 36" 42" $1^{\frac{1}{2}}$ $1^{\frac{1}{2}}$ $\overline{2\frac{1}{4}}$ " 2 1/4" ISL3275-2ST ISL3350-2ST ISL3350-4ST ISL3275-4ST

Item No.	Tall	Wide	Top Shank Length	Тое
BAR3350-2ST	42"	3 1/2 "	12"	2 ¹ /4"
BAR3350-4ST	42"	3 1/2 "	12"	2 ¹ /4"
BAR3375-2ST	42"	3 3⁄4"	12"	2 5/8"
BAR3375-4ST	42"	3 3/ 4"	12"	2 5/8 "
BAR3475-2ST	42"	4 3⁄4"	12"	3 1/2 "
BAR3475-4ST	42"	4 3⁄4"	12"	3 1/2 "
ISL3275-2ST	36"	2 3⁄4"	10"	1 ¹ /2"
ISL3275-4ST	36"	2 3⁄4"	10"	1 ¹ /2"
ISL3350-2ST	36"	3 1/2 "	10"	2 ¹ /4"
ISL3350-4ST	36"	3 1/2 "	10"	2 ¹ /4"
ISL3375-2ST	36"	3 3⁄4"	10"	2 5/8"
ISL3375-4ST	36"	3 3⁄4"	10"	2 5/8"
ISL3475-2ST	36"	4 3⁄4"	10"	3 1/2 "
ISL3475-4ST	36"	4 3⁄4"	10"	3 ¹ /2"

Assorted Ferrules for Legs Timber Wolf offers assorted ferrules that fit many of our legs. Call our office for more information.

2 5/8"

BAR3375-2ST

As Unique

42"

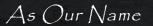
2 5/8"

BAR3375-4ST



Phone: 877-504-WOLF (9 6 5 3)

"Leading the Pack"

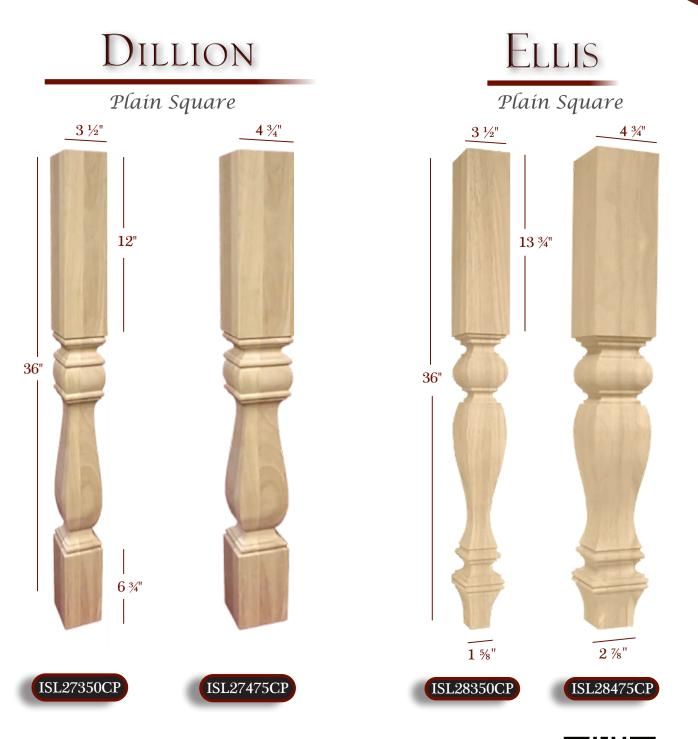


ISL ISL ISL

Square Profile Island Legs




36" & 42" Posts & Legs Square Profile



Item No.	Tall	Wide	Top Shank Length	Toe	Bottom Shank Length
SL28350CP	36"	3 1/2 "	13 ³ /4"	1 5/8"	
SL28475CP	36"	4 3⁄4"	13 ³ /4"	2 7/ 8"	
SL27350CP	36"	3 1/2 "	12"		6 ³ /4"
SL27475CP	36"	4 3⁄4"	12"		6 ³ /4"

Scan to snop Kitchen Island Legs on TimberWolfForest.com





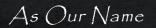
BAR64350-HTW-L	42"	3 1/2 "	7 ¹ /2"	6"	N/A	
ISL64350-HTW-R	36"	3 1/2 "	7 ¹ /2"	6"	N/A	
ISL64350-HTW-L	36"	3 1/2 "	7 ¹ /2"	6"	N/A	
ISL64475-HTW-R	36"	4 3⁄4"	7 ¹ /2"	6"	N/A	2
ISL64475-HTW-L	36"	4 3⁄4"	7 ¹ /2"	6"	N/A	585
ISL64350-THTW-R	36"	3 1/2 "	8"	N/A	1 1/2"	He
ISL64350-THTW-L	36"	3 1/2 "	8"	N/A	1 1⁄2"	
ISL64475-THTW-R	36"	4 3⁄4"	8"	N/A	2 3⁄4"	
ISL64475-THTW-L	36"	4 3⁄4"	8"	N/A	2 3⁄4"	
ISL64350-TDTW-R	36"	3 1/2 "	8"	N/A	1 ¹ /2"	
ISL64350-TDTW-L	36"	3 1/2 "	8"	N/A	1 ¹ /2"	
ISL64475-TDTW-R	36"	4 3/4"	8"	N/A	2 3⁄4"	
ISL64475-TDTW-L	36"	4 3/4"	8"	N/A	2 3/4"	



elix Series Legs are also available in 18", 21" and 29" lengths. See pages 124-126









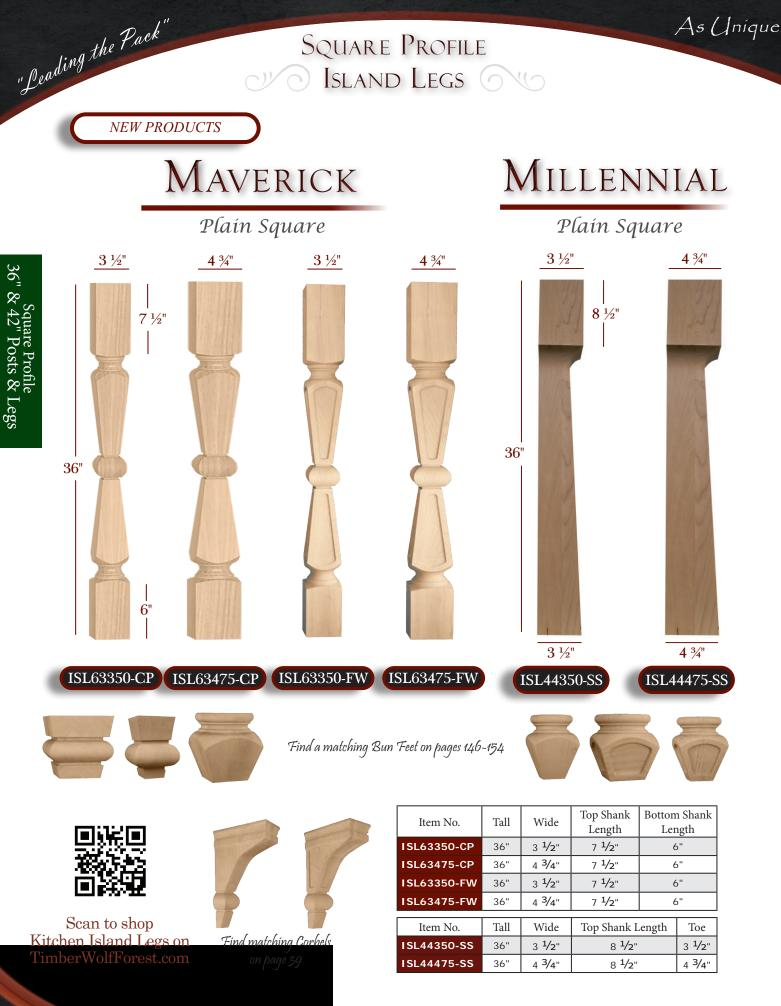




Scan to shop Kitchen Island Legs on TimberWolfForest.com

Tall	Wide	Top Shank Length Toe	
36"	2 3/ 4"	12"	1 ¹ /8"
36"	3 1/2 "	12"	1 ³ ⁄4"
36"	4 3⁄4"	12"	2 3/ 4"
36"	2 3⁄4"	10"	1 ¹ /2"
36"	3 1/2 "	10"	2 ¹ /4"
36"	4 ³ /4"	10"	3 1/2 "
36"	2 ³ ⁄4"	21 3⁄4"	1 ¹ /2"
	36" 36" 36" 36" 36" 36"	36" 2 ³ /4" 36" 3 ¹ /2" 36" 4 ³ /4" 36" 2 ³ /4" 36" 3 ¹ /2" 36" 3 ¹ /2" 36" 4 ³ /4"	$36^{"}$ $2 \frac{3}{4}^{"}$ $12^{"}$ $36^{"}$ $3 \frac{1}{2}^{"}$ $12^{"}$ $36^{"}$ $4 \frac{3}{4}^{"}$ $12^{"}$ $36^{"}$ $2 \frac{3}{4}^{"}$ $10^{"}$ $36^{"}$ $2 \frac{3}{4}^{"}$ $10^{"}$ $36^{"}$ $3 \frac{1}{2}^{"}$ $10^{"}$ $36^{"}$ $4 \frac{3}{4}^{"}$ $10^{"}$

Find a matching Bun Feel on pages 146-154





As Our Name

Square Profile Island Legs MISSION

Chamfered Corner

"Leading the Pack"

Plaín Post



Mission Legs also available in 4:	2" height. See grid below:

	-		-	-	
Item No.	Desc.	Tall	Wide	Top Shank Length	Bottom Shank Length
BAR22300-CC	Chamfered Corner	42"	3"	8"	6"
BAR22350-CC	Chamfered Corner	42"	3 1/2 "	8"	6"
BAR22500-CC	Chamfered Corner	42"	5"	8"	6"
ISL22300-CC	Chamfered Corner	36"	3"	8"	6"
ISL22350-CC	50-CC Chamfered Corner		3 1/2 "	8"	6"
ISL22500-CC	Chamfered Corner	36"	5"	8"	6"
BAR22300-CP	Plain	42"	3"	8"	6"
BAR22350-CP	Plain	42"	3 1/2 "	8"	6"
BAR22500-CP	Plain	42"	5"	8"	6"
ISL22300-CP	Plain	36"	3"	8"	6"
ISL22350-CP	Plain	36"	3 1/2 "	8"	6"
ISL22500-CP	Plain	36"	5"	8"	6"

Phone: 877-504-WOLF



on pages 146-154



As Unique

Scan to shop Kitchen Island Legs on TimberWolfForest.com



As Our Name

Square Profile Island Legs 6 MISSION



Full Window



www.TimberWolfForest.com



Item No.	Tall	Wide	Top Shank Length	Bottom Shank Length	Тое
BAR22300-OW	42"	3"	8"	6"	N/A
BAR22350-OW	42"	3 1/2 "	8"	6"	N/A
BAR22500-OW	42"	5"	8"	6"	N/A
ISL22300-OW	36"	3"	8"	6"	N/A
ISL22350-OW	36"	3 1/2 "	8"	6"	N/A
ISL22500-OW	36"	5"	8"	6"	N/A
ISL22275-OWTP	36"	2 3/ 4"	8"	N/A	1 ¹ /2"
ISL22350-OWTP	36"	3 1/2 "	8"	N/A	2 1/ 4"
ISL22475-OWTP	36"	4 3/4"	8"	N/A	3 1/2 "
VL22275-OWTP	36"	2 3/ 4"	18"	N/A	1 ¹ /2"

Items offered in up to 16 species.

For prices and availability, please reference the price guide.

Phone: 877-504-WOLF



Find a matching Bun Feet on pages 146-154

As Our Name

Square Profile Island Legs 66 MISSION





Find a matching Bun Feet on pages 146-154



Tapered Mission Legs are also available in 42" height. See grid below:

Item No.	Tall	Wide	Top Shank Length	Toe
ISL22275-TP	36"	2 3⁄4"	8"	1 ¹ /2"
ISL22350-TP	36"	3 1/2 "	8"	2 1/ 4"
ISL22475-TP	36"	4 ³ ⁄4"	8"	3 1/2 "
BAR22275-TP	42"	2 3⁄4"	8"	1 ¹ /2"
BAR22350-TP	42"	3 1/2 "	8"	2 1/ 4"
BAR22475-TP	42"	4 ³ ⁄4"	8"	3 1/2 "







Scan to shop Kitchen Island Legs on TimberWolfForest.com

www.TimberWolfForest.com



CUSTOM WORK CAPABILITIES

Timber Wolf Forest Products realizes that needs vary as much as personalities. Often times you find the part, but need it in a different size or species. Regardless of how simple or how complex your need, Timber Wolf is your one stop custom shop for custom components.



Item No.	Tall	Width	Top Shank Length	Bottom Shank Length	Toe
ISL60275CP	36"	2 ³ /4"	8"	8"	2 ³ /4"
ISL60350CP	36"	3 1/2 "	8"	8"	3 1/2 "
ISL60475CP	36"	4 3⁄4"	8"	8"	4 3⁄4"

Skyline Island Legs are also available in 42". See grid below:

Item No.	Tall	Wide
BAR99300P	42"	3"
BAR99350P	42"	3 1/2 "
BAR99375P	42"	3 3/ 4"
BAR99500P	42"	5"
ISL99250P	36"	2 1/2 "
ISL99300P	36"	3"
I SL99350P	36"	3 1/2 "
ISL99375P	36"	3 3/ 4"
ISL99500P	36"	5"



Find a matching Bun Feet on pages 146-154

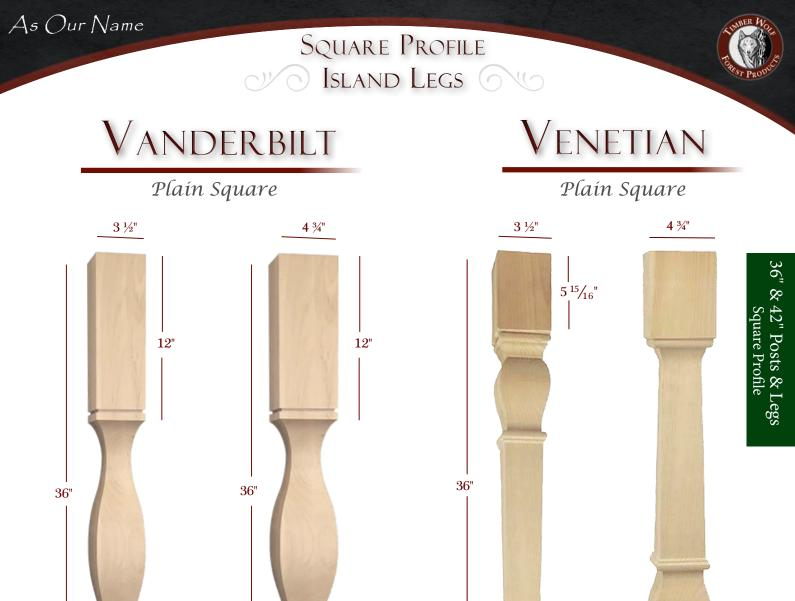
Other square and length sizes available upon request, Call our office for more information, www.TimberWolfForest.



29" Height on pages: 137 and 138



Phone: 877-504-WOLF



ISL16350CP

8"

Item No.	Tall	Wide	Top Shank Length	Bottom Shank Length
BAR16350CP	42"	3 1/2 "	12"	8"
BAR16475CP	42"	4 3⁄4"	12"	8"
ISL16350CP	36"	3 1/2 "	12"	8"
ISL16475CP	36"	4 ³ ⁄4"	12"	8"
	0.4	. 1/	_ 15/	- 15/
ISL46350CP	36"	3 1/2 "	5 ¹⁵ /16"	5 ^{15/} 16"
ISL46475CP	36"	4 3⁄4"	5 15/16 "	5 15/ 16"

ISL46350CP

5 15/16"

Design Tip: Venetian Leg shown in both directions

ISL46475CP

www.TimberWolfForest.com

8"

ISL16475CP



MILLWORK CAPABILITIES

Custom Milling and Extra Operations are available for any Timber Wolf Product. See a list of standard milling options on page 160, or call our office to find out more.







As Unique

7/0



Corner Posts & Vanity Legs





NEW PRODUCTS

All new Vanity Legs can be found on pages 102-107



Scan to shop Corner Posts and Vanity Legs on TimberWolfForest.com

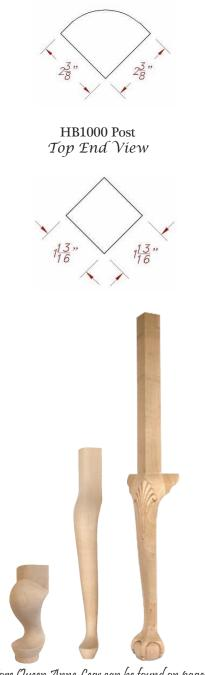


Queen Anne Style Corner Posts



Item No.	Desc.	Tall	Width	Top Shank Length	Bottom Foot Length	Тое
CP-QATF-36	Fluted	36"	2 3/ 8"	4"	5"	1 ³ ⁄4"
CP-QATP-36	Plain	36"	2 3/ 8"	4"	5"	1 ³ ⁄4"
HB1000	Plain	34 1/2 "	1 ¹³ ⁄16"	29 1/2 "	5"	1 ³ /8"

Items offered in up to 16 species. For prices and availability, please reference the price guide.



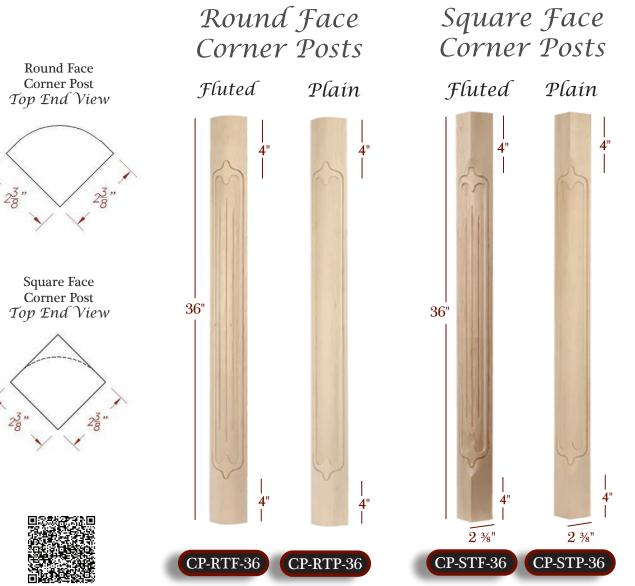
As Unique

More Queen Anne Legs can be found on pages: 110 - 112

"Leading the Pack"









Scan to shop Corner Posts and Vanity Legs on TimberWolfForest.com



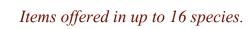
Find matching Queen Anne Legs on page 156

Corner Legs are available in heights of 32", 36", and 42" See Grid below:

Item No.	Desc.	Tall	Wide	Top Shank Length	Bottom Shank Length
CP-RTF-32	Fluted	32"	2 3/ 8"	4"	4"
CP-RTF-36	Fluted	36"	2 3/ 8"	4"	4"
CP-RTF-42	Fluted	42"	2 3/ 8"	4"	4"
CP-RTP-32	Plain	32"	2 3/ 8"	4"	4"
CP-RTP-36	Plain	36"	2 3/ 8"	4"	4"
CP-RTP-42	Plain	42"	2 3/ 8"	4"	4"
CP-STF-32	Fluted	32"	2 3/ 8"	4"	4"
CP-STF-36	Fluted	36"	2 3/ 8"	4"	4"
CP-STF-42	Fluted	42"	2 3/ 8"	4"	4"
CP-STP-32	Plain	32"	2 3⁄8 "	4"	4"
CP-STP-36	Plain	36"	2 3/ 8"	4"	4"
CP-STP-42	Plain	42"	2 <mark>3/</mark> 8"	4"	4"

VANITY 6





For prices and availability, please reference the price guide.

Item No.	Desc.	Tall	Wide	Top Shank Length	Тое
VL56250P	Plain	36"	2 1/2 "	N/A	1 3⁄4"
VL56275TP	Plain Taper	36"	2 3⁄4"	N/A	1 ¹ /2"
VL55300P	Plain	36"	3"	5 1/ 4"	2"
HB41225P-34-1/2	Plain	34 1/2 "	2 1/ 4"	20 1/2 "	1 ¹ /4"
VL58200P	Plain	36"	2"	9"	1 ¹ /8"



Scan to shop Corner Posts and Vanity Legs on TimberWolfForest.com

As Unique



"Leading the Pack"





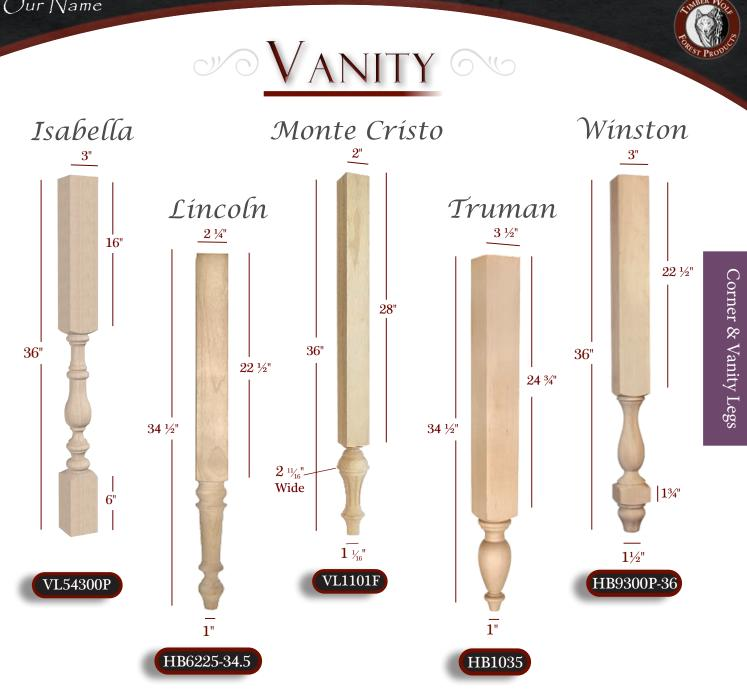
Item No.	Desc.	Tall	Wide	Top Shank Length	Toe
VL22275-FWTP	Tapered Full Window	36"	2 3/ 4"	18"	1 ¹ /2"
VL22275-OWTP	Tapered Outline Window	36"	2 3/ 4"	18"	1 ¹ /2"
VL29275TP	Tapered Square Turning	36"	2 3/ 4"	21 3/ 4"	1 ¹ /2"
VL21350CP	Square Turned	36"	3 1/2 "	26 7/8 "	1"
VL98275P-2ST	Tapered Toe	36"	2 3/ 4"	32"	1 3⁄4"
VL99275P	Straight Square	36"	2 3/ 4"	N/A	N/A

Items offered in up to 16 species.

For prices and availability, please reference the price guide.



Featured Vanity Leg: HB41225P-34-1/2



Item No.	Tall	Wide	Top Shank Length	Toe
VL54300P	36"	3"	16"	N/A
HB6225-34.5	34 1/2 "	2 ¹ /4"	22 1/2 "	1"
VL1101P	36"	2 ¹¹ /16"	28"	1 ¹ /16"
VL1101F	36"	2 ^{11/} 16"	28"	1 ¹ /16"
HB1035	34 1/2 "	3 1/2 "	24 3/ 4"	1"
HB9300P-36	36"	3"	22 1/2 "	1 ¹ /2"

Items offered in up to 16 species.

For prices and availability, please reference the price guide.

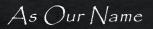


www.TimberWolfForest.



Beadings CABRIOLE & CABRIOLE & QUEEN ANNE LEGS

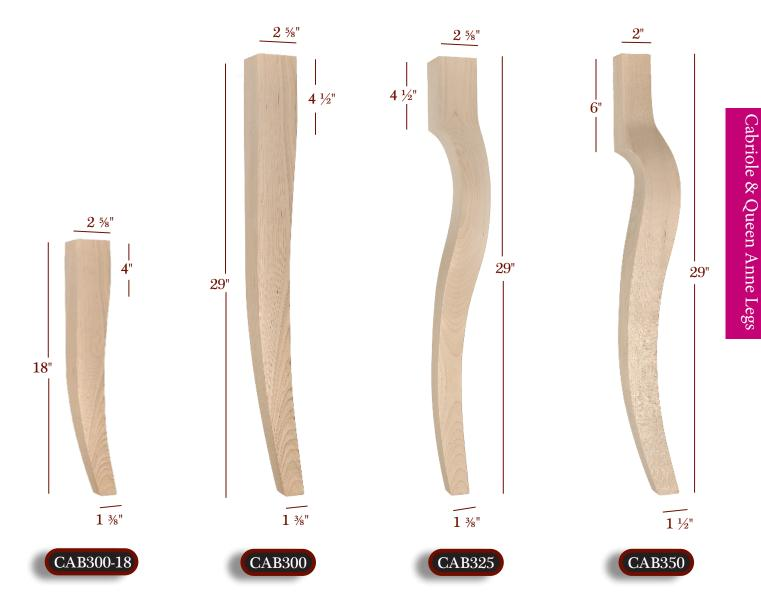












Item No.	Tall	Top Shank Length	Toe	Width of Top
CAB300-18	18"	4"	1 3⁄8"	2 5/ 8"
CAB300	29"	4 ¹ /2"	1 3⁄8"	2 5/ 8"
CAB325	29"	4 ¹ /2"	1 3⁄8"	2 5/ 8"
CAB350	29"	6"	1 1⁄2 "	2"



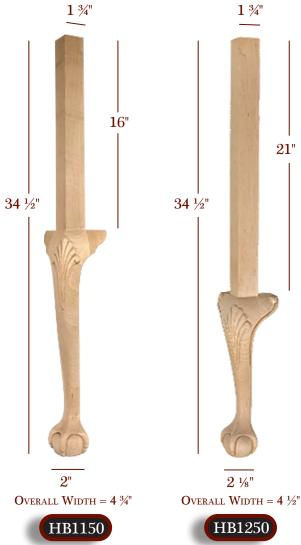
Scan to shop the Cabriole Series on TimberWolfForest.com

As Unique

CABRIOLE SERIES JEBELLA SERIES

"Leading the Pack"





Items offered in up to 16 species.



Find matching

For prices and availability, please reference the price guide.

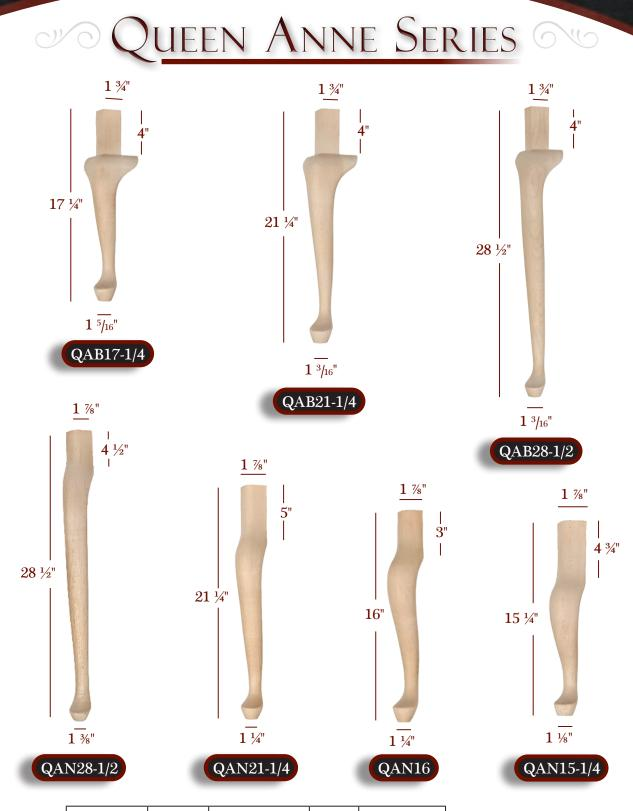
Item No.	Tall	Wide	Shank Length	Toe	W i d t h of Top
CAB300-6	6"	3"	N/A	1 3⁄8"	N/A
CAB300-36	36"	3"	11 ¹ /2"	1 3⁄8"	2 5/8"
CAB350-36	36"	3 1/2 "	8"	1 <mark>1/</mark> 2"	2"
HB1150	34 1/2 "	4 3⁄4"	16"	2"	1 3⁄4"
HB1250	34 1/2 "	4 ¹ /2"	21"	2 1/ 8"	1 3⁄4"



Phone: 877-504-WOLF

Cabriole & Queen Anne Legs

As Our Name



		Y		Y
Item No.	Tall	Top Shank length	Toe	Width of Top
QAB17-1/4	17 1⁄ 4"	4"	1 5⁄16"	1 3⁄4"
QAB21-1/4	21 1/ 4"	4"	1 3⁄16"	1 3⁄4"
QAB28-1/2	28 1/2 "	4"	1 3⁄16"	1 3⁄4"
QAN15-1/4	15 1⁄4 "	4 3/4"	1 ¹ /8"	1 7/8"
QAN16	16"	3"	1 ¹ /4"	
QAN21-1/4	21 1/ 4"	5"	1 ¹ /4"	
QAN28-1/2	28 1/2 "	4 ¹ /2"	1 3⁄8"	



www.TimberWolfForest.com

As Unique

Queen Anne Series





"Leading the Pack"



3 7/8"

1 ⁵/8"

QAB-BC-6



1 %"

2"

QAN-BC-6

6"



2 3⁄8"

1 13/16"

QAN7-CP



6"

Q

Q

c

3"

1 %"

CAB300-6



Item No. Tall Toe Width of Top AB4 4" 1 ¹ / ₁₆ " 3 ¹ / ₄ " AB5-1/2 5 ¹ / ₂ " 1 ³ / ₁₆ " 3 ¹ / ₂ " AB8-1/2 8 ¹ / ₂ " 1 ³ / ₈ " 3 ¹ / ₂ "				
AB5-1/2 5 ¹ /2" 1 ³ /16" 3 ¹ /2"	Item No.	Tall	Toe	Width of Top
	AB4	4"	1 ¹ /16"	3 ¹ /4"
AB8-1/2 8 ¹ /2" 1 ³ /8" 3 ¹ /2"	AB5-1/2	5 1/2 "	1 3⁄16"	3 1/2 "
	AB8-1/2	8 1/ 2"	1 3⁄8"	3 ¹ /2"
AB10 10" 1 ³ /8" 4"	AB10	10"	1 3⁄8"	4"
AB-BC-6 6" 1 ⁵ /8" 3 ⁷ /8"	AB-BC-6	6"	1 5/8"	3 ⁷ /8"
AN-BC-6 2" 1 7/8"	AN-BC-6	6"	2"	1 7/ 8"
AN7-CP 7" 1 ¹³ /16" 2 ³ /8"	AN7-CP	7"	1 ¹³ /16"	2 3/8"
AB300-6 6" 1 ³ /8" 3"	AB300-6	6"	1 3⁄8"	3"

7"

Scan to shop the Queen Anne Series on TimberWolfForest.com

Phone: 877-504-WOLF



Furniture Legs, Pedestals and Bases



Scan to shop Furniture Legs on TimberWolfForest.com

Furniture Legs available in 29", 21", and 18" heights

www.TimberWolfForest.com

DINING TABLE LEGS CHARLESTON



Item No.	Tall	Width at Beads	Shank length	Toe	Width of Top
FL14275-29CP	29"	2 3/4"	5"	1 7/8"	2 3/8"
FL14350-29CP	29"	3 3/ 8"	5"	2 1/2 "	3"
FL14475-29CP	29"	4 ³ /4"	5"	3 7/ 8"	4 ³ /8"




As Unique

Scan to shop Furniture Legs on TimberWolfForest.com

Items offered in up to 16 species.

Furniture Legs

"Leading the Pack"




Item No.	Description	Tall	Wide	Top Shank Length	Toe
FL3225-18-2ST	2-Sided Taper	18"	2 1/ 4"	4 ¹ /2"	1 ¹ /4"
FL3225-18-4ST	4-Sided Taper	18"	2 1/ 4"	4 ¹ /2"	1 ¹ ⁄4"
FL3275-18-2ST	2-Sided Taper	18"	2 3⁄4"	5"	1 ¹ /2"
FL3275-18-4ST	4-Sided Taper	18"	2 3⁄4"	5"	1 ¹ /2"

Items offered in up to 16 species. For prices and availability, please reference the price gui



Scan to shop Furniture Legs on FimberWolfForest.com




回舞	
1233	62
回湖	E,

Item No.	Description	Tall	Wide	Top Shank Length	Тое
FL3225-21-2ST	2-Sided Taper	21"	2 ¹ /4"	4 ¹ /2"	1 ¹ /4"
FL3225-21-4ST	4-Sided Taper	21"	2 ¹ /4"	4 ¹ /2"	1 ¹ /4"
FL3275-21-2ST	2-Sided Taper	21"	2 3⁄4"	5"	1 ¹ /2"
FL3275-21-4ST	4-Sided Taper	21"	2 3⁄4"	5"	1 ¹ /2"

Furniture Legs on FimberWolfForest.com

Phone: 877-504-WOLF



Assorted Ferrules for Legs Timber Wolf offers assorted ferrules that fit many of our legs. Call our office for more information

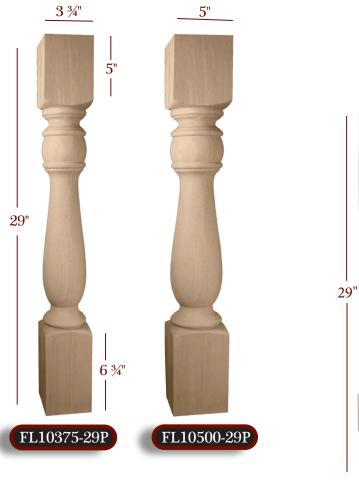


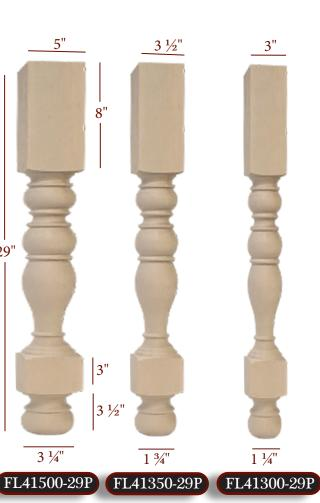
Item No.	Description	Tall	Wide	Top Shank Length	Тое
FL3275-29-2ST	2-Sided Taper	29"	2 3⁄4"	5 1/2 "	1 ¹ /2"
FL3275-29-4ST	4-Sided Taper	29"	2 3⁄4"	5 1/2 "	1 ¹ /2"
FL3375-29-2ST	2-Sided Taper	29"	3 3/ 4"	6"	2 5/ 8"
FL3375-29-4ST					

Dining Table Legs



"Leading the Pack"





Georgian

As Unique




Scan to shop Furniture Legs on TimberWolfForest.com

Item No.	Tall	Wide	Top Shank Length	Bottom Shank Length	Block	Toe
FL10375-29P	29"	3 3/ 4"	5"	6 ³ /4"	N/A	N/A
FL10500-29P	29"	5"	5"	6 ³ /4"	N/A	N/A
FL41300-29P	29"	3"	8"	N/A	3"	1 ¹ /4"
FL41350-29P	29"	3 1/2 "	8"	N/A	3"	1 3⁄4"
FL41500-29P	29"	5"	8"	N/A	3"	3 ¹ /4"

118



Furniture Legs HAMILTON



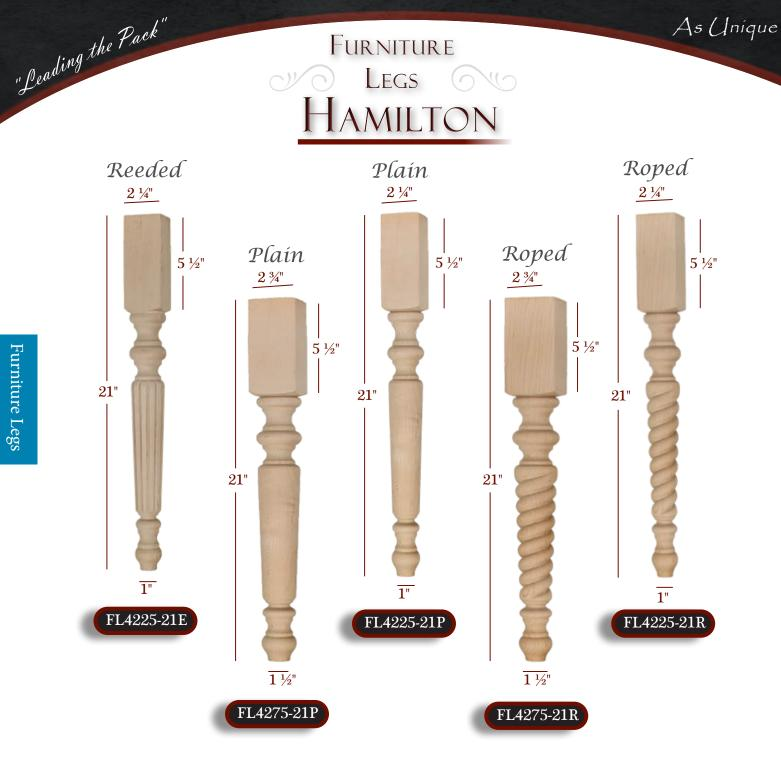
Hamilton Dining Table Legs available in 2-3/4", 3-3/4", and 5" wide	!
See grid below:	

			5		
Item No.	Description	Tall	Wide	Top Shank Length	Toe
FL4275-29E	Reeded	29"	2 ³ /4"	5 1/2 "	1 ¹ /8"
FL4275-29P	Plain	29"	2 3⁄4"	5 1/2 "	1 ¹ /8"
FL4275-29R	Roped	29"	2 3/4"	5 1/2 "	1 ¹ /8"
FL4375-29E	Reeded	29"	3 3/ 4"	5 1/2 "	1 5/8"
FL4375-29P	Plain	29"	3 3/ 4"	5 1/2 "	1 5/8"
FL4375-29R	Roped	29"	3 3/ 4"	5 1/2 "	1 5/8"
FL4500-29E	Reeded	29"	5"	5 1/2 "	3"
FL4500-29P	Plain	29"	5"	5 1/2 "	3"
FL4500-29R	Roped	29"	5"	5 1/2 "	3"



Scan to shop Furniture Legs on TimberWolfForest.com

www.TimberWolfForest.com



Phone: 877-504-WOLF

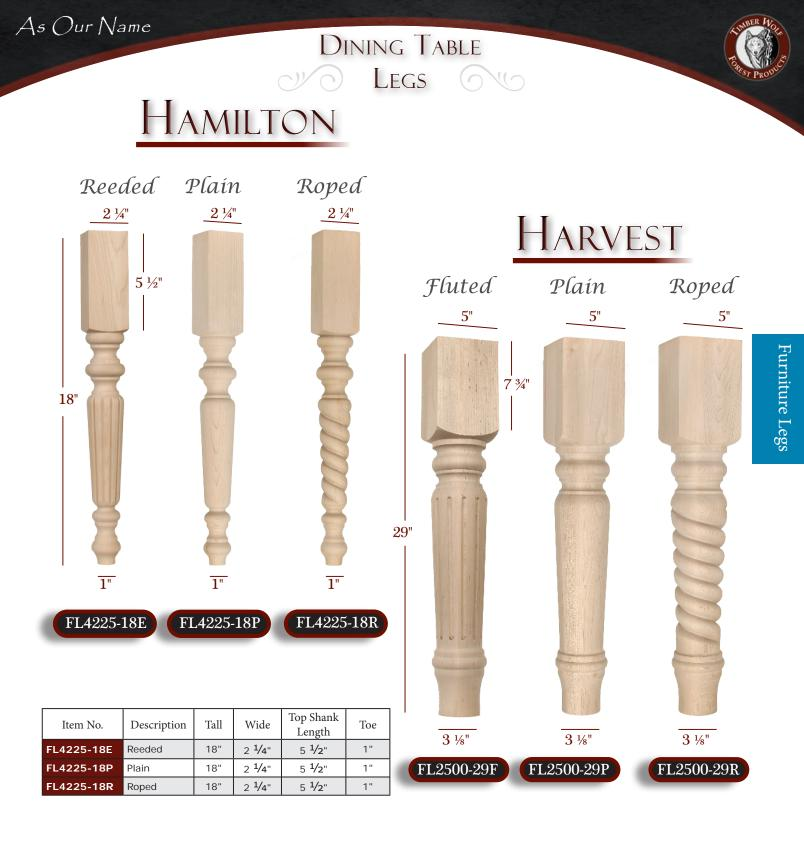
Item No.	Description	Tall	Wide	Top Shank Length	Toe
FL4225-21E	Reeded	21"	2 1/ 4"	5 1/2 "	1"
FL4225-21P	Plain	21"	2 1/ 4"	5 1/2 "	1"
FL4225-21R	Roped	21"	2 1/ 4"	5 1/2 "	1"
FL4275-21E	Reeded	21"	2 3/ 4"	5 1/2 "	1 ¹ /2"
FL4275-21P	Plain	21"	2 3/ 4"	5 1/2 "	1 ¹ /2"
FL4275-21R	Roped	21"	2 3/ 4"	5 1/2 "	1 ¹ /2"

Items offered in up to 16 species. mee the price guide. efen



Scan to shop Furniture Legs on TimberWolfForest.com

120






Scan to shop Furniture Legs on TimberWolfForest.com

Item No.	Description	Tall	Wide	Top Shank Length	Тое
FL2500-29F	Fluted	29"	5"	7 3/4"	3 1/8 "
FL2500-29P	Plain	29"	5"	7 3/4"	3 1/8 "
FL2500-29R	Roped	29"	5"	7 3/4"	3 1/8 "

Dining Table Legs HARVEST



Item No.	Description	Tall	Wide	Top Shank Length	Toe
FL2325-29P	Plain	29"	3 ¹ /4"	7 3/4"	1 7/8"
FL2325-29F	Fluted	29"	3 1/ 4"	7 3/4"	1 7/8"
FL2325-29R	Roped	29"	3 1/ 4"	7 3/4"	1 7/8"
FL2375-29P	Plain	29"	3 ³ /4"	7 3/4"	2 1/ 4"
FL2375-29F	Fluted	29"	3 3⁄4"	7 3⁄4"	2 ¹ /4"
FL2375-29R	Roped	29"	3 3⁄4"	7 3/4"	2 1/ 4"



As Unique

Phone: 877-504-WOLF

122

Furniture Legs

"Leading the Pack"

As Our Name

Item No.

FL2275-21F

FL2275-21P

FL2375-21F

FL2375-21P

FL2275-18F

FL2275-18P

FL2375-18F

FL2375-18P

Description

Fluted

Plain

Fluted

Plain

Fluted

Plain

Fluted

Plain

Tall

21"

21"

21"

21"

18"

18"

18"

18"

Wide

2 3⁄4"

2 3/4"

3 3⁄4"

3 3⁄4"

2 3⁄4"

2 3/4"

3 3⁄4"

3 3/4"

Furniture LEGS 66 \mathcal{O} HARVEST



	THEFT PROVIDE
-	
	111
	Section of the sectio

Fluted 3 ¾" 6 ½" 18" 2" FL2275-18P FL2375-18F

1 1/8"

Toe

1 ¹/8"

1 ¹/8"

2 ¹/4"

2 ¹/4"

1 ¹/8"

1 ¹/8"

2"

2"

Scan to shop urniture Le

 $6\frac{1}{2}$ "

www.TimberWolfForest.

Top Shank Length

7 1/4"

7 1/4"

7 1/4"

7 1/4"

6 ¹/2"

6 **1/2**"

6 ¹/2"

6 ¹/2"



Item No.	Description	Tall	Wie		p Shank ength	tom Shar Length	ık
FL64475-29TDTW-L	Left Tapered Double T	wist	29"	4 3⁄4"	6"	2"	
FL64475-29TDTW-R	Right Tapered Double	29"	4 3/4"	6"	2"		
FL64350-29TDTW-L	Left Tapered Double T	29"	3 1/2 "	6"	1 ¹ /2"		
FL64350-29TDTW-R	Right Tapered Double	29"	3 1/2 "	6"	1 ¹ /2"		

Item No.	Description	Tall	Wide	Length	Length
FL64350-29HTW-R	Right Helix Twist	29"	3 1/2 "	6"	4"
FL64350-29HTW-L	Left Helix Twist	29"	3 1/2"	6"	4"
FL64475-29HTW-R	Right Helix Twist	29"	4 3⁄4"	6"	4"
FL64475-29HTW-L	Left Helix Twist	29"	4 ³ /4"	6"	4"







Find matching Bun Feet on pages 147 and 151



Item No.	Descriptio	Tall	Wide	Top Shank Length	Тое	
FL64275-21TDTW-R	Right Tapered Dou	Right Tapered Double Twist			4"	1 ¹ /4"
FL64275-21TDTW-L	Left Tapered Doub	ole Twist	21"	2 3⁄4"	4"	1 ¹ /4"
FL64350-21TDTW-R	Right Tapered Dou	21"	3 1/2"	4"	1 ¹ /2"	
FL64350-21TDTW-L	Left Tapered Doub	21"	3 1/2 "	4"	1 ¹ /2"	
Item No.	Description	ption Tall Wide			a Shank agth	
FL64275-21HTW-R	Right Helix Twist	21"	2 3⁄4"	4"	4	."
FL64275-21HTW-L	Left Helix Twist	21"	2 3⁄4"	4"	4	
FL64350-21HTW-R	Right Helix Twist	21"	3 1/2"	4"	4	
FL64350-21HTW-L	Left Helix Twist	21"	3 1⁄2 "	4"	4	

www.TimberWolfForest.com



Item No.	Description	Tall	Wide	Top Shank Length	Тое	
FL64275-18TDTW-R	Right Tapered Dou	18"	2 3⁄4"	4"	1 ¹ /4"	
FL64275-18TDTW-L	Left Tapered Doub	18"	2 3/ 4"	4"	1 ¹ /4"	
FL64350-18TDTW-R	Right Tapered Dou	ble Twist	18"	3 1/2"	4"	1 ¹ /2"
FL64350-18TDTW-L	Left Tapered Doub	Left Tapered Double Twist			4"	1 ¹ /2"
Item No.	Description	Tall	Wide	Top Sha		n Shank

Item No.	Description	Tall	Wide	Length	Length
FL64275-18HTW-R	Right Helix Twist	18"	2 3/ 4"	4"	4"
FL64275-18HTW-L	Left Helix Twist	18"	2 3/ 4"	4"	4"
FL64350-18HTW-R	Right Helix Twist	18"	3 1/2"	4"	4"
FL64350-18HTW-L	Left Helix Twist	18"	3 1/2"	4"	4"





www.TimberWolfForest.com



Item No.	Description	Tall	Wide	Top Shank Length	Тое
FL6500-29D	Diamond	29"	5"	6"	3 ¹ /4"
FL6500-29E	Reeded	29"	5"	6"	3 ¹ /4"
FL6500-29P	Plain	29"	5"	6"	3 ¹ /4"
FL6500-29F	Fluted	29"	5"	6"	3 ¹ /4"

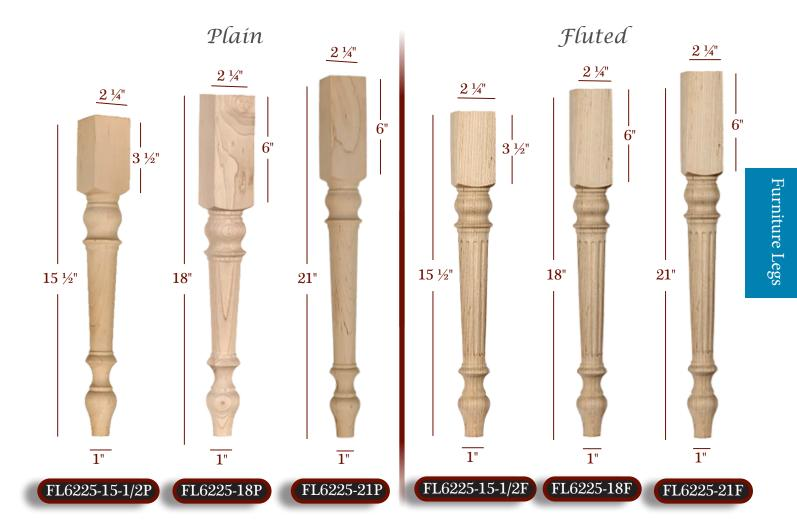


Scan to shop Furniture Legs on TimberWolfForest.com

Phone: 877-504-WOLF

Furniture Legs LINCOLN







Item No.	Desc.	Tall	Wide	Top Shank Length	Toe
FL6225-15-1/2P	Plain	15 1⁄2 "	2 ¹ /4"	3 ¹ /2"	1"
FL6225-18P	Plain	18"	2 ¹ /4"	6"	1"
FL6225-21P	Plain	21"	2 ¹ /4"	6"	1"
FL6225-15-1/2F	Fluted	15 1⁄2 "	2 ¹ /4"	3 ¹ /2"	1"
FL6225-18F	Fluted	18"	2 ¹ /4"	6"	1"
FL6225-21F	Fluted	21"	2 ¹ /4"	6"	1"
FL6225-15-1/2E	Reeded	15 1⁄2 "	2 ¹ /4"	3 ¹ /2"	1"
FL6225-18E	Reeded	18"	2 ¹ /4"	6"	1"
FL6225-21E	Reeded	21"	2 ¹ /4"	6"	1"
FL6225-15-1/2D	Diamond	15 1⁄2 "	2 ¹ /4"	3 ¹ /2"	1"
FL6225-18D	Diamond	18"	2 ¹ /4"	6"	1"
FL6225-21D	Diamond	21"	2 1/ 4"	6"	1"

Items offered in up to 16 species. For prices and availability, please reference the price guide.

Dining Table Legs LINCOLN



Item No.	Desc.	Tall	Wide	Top Shank Length	Toe
FL6275-29P	Plain	29"	2 ³ /4"	6"	1 ¹ /2"
FL6375-29P	Plain	29"	3 ³ /4"	6"	2 ³ /8"
FL6275-29F	Fluted	29"	2 3/4"	6"	1 ¹ /2"
FL6375-29F	Fluted	29"	3 3/ 4"	6"	2 ³ /8"
FL6275-29E	Reeded	29"	2 3/ 4"	6"	1 ¹ /2"
FL6375-29E	Reeded	29"	3 3⁄4"	6"	2 ³ /8"
FL6275-29D	Diamond	29"	2 ³ /4"	6"	1 ¹ /2"
FL6375-29D	Diamond	29"	3 3/ 4"	6"	2 ³ /8"




As Uníque

Scan to shop Furniture Legs on TimberWolfForest.com

Phone: 877-504-WOLF

"Leading the Pack"



Item No.	Description	Tall	Wide	Top Shank Length	Bottom Shank Length
FL8350-29F	Fluted	29"	3 1/2 "	5"	4 ¹ /2"
FL8350-29P	Plain	29"	3 1/2 "	5"	4 ¹ /2"
FL8500-29F	Fluted	29"	5"	5"	4 ¹ /2"
FL8500-29P	Plain	29"	5"	5"	4 ¹ /2"

Items offered in up to 16 species. For prices and availability, please reference the price guide "Leading the Pack" As Unique DINING TABLE LEGS 66 Monte Cristo Fluted Fluted Plaín Plaín 3 ¾ 3 ¾" 5" 5" 6" 6" 29" 29" $1^{\frac{1}{2}}$ $1\frac{1}{2}$ 2 %" 2 %" FL11375-29F FL11375-29P FL11500-29F FL11500-29P

Item No.	Description	Tall	Wide	Top Shank Length	Тое
FL11375-29F	Fluted	29"	3 3/ 4"	6"	1 ¹ /2"
FL11375-29P	Plain	29"	3 3/ 4"	6"	1 ¹ /2"
FL11500-29F	Fluted	29"	5"	6"	2 5/ 8"
FL11500-29P	Plain	29"	5"	6"	2 5/8"

Items offered in up to 16 species. price guide.



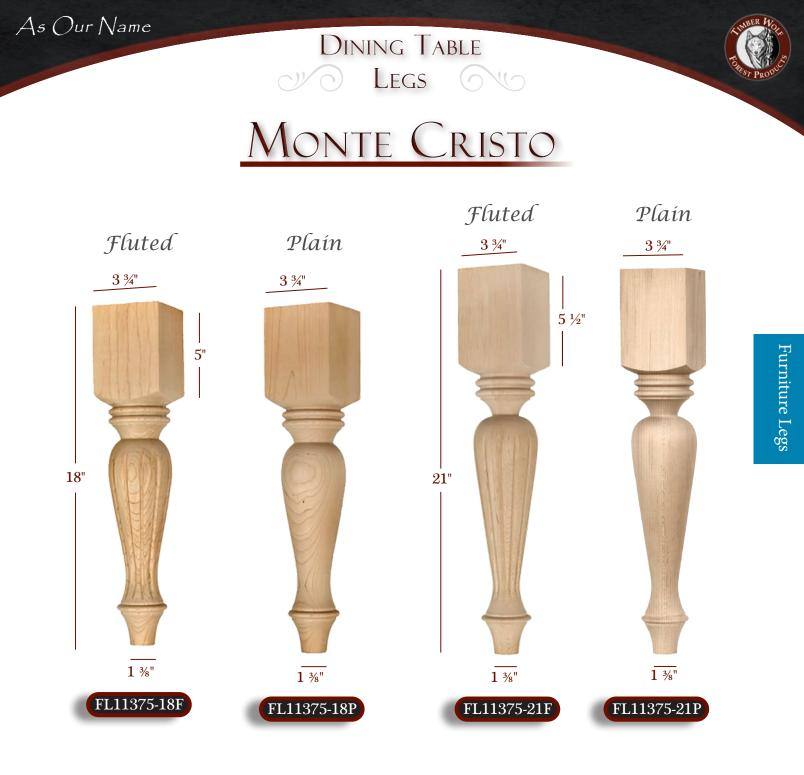
Scan to shop Furniture Legs on TimberWolfForest.com



132

Furniture Legs

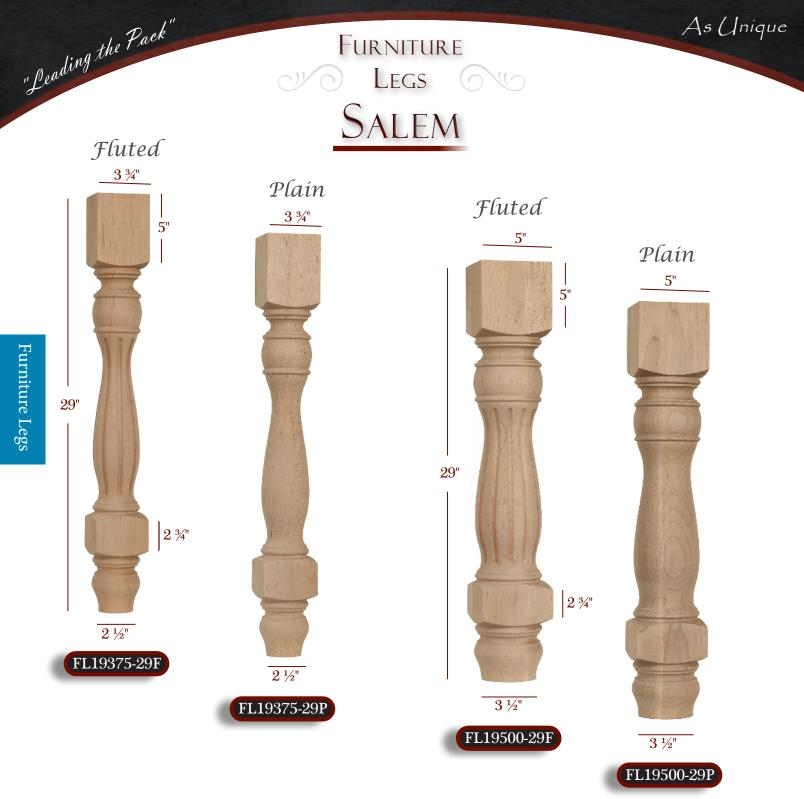
Phone: 877-504-WOLF





Scan to shop Furniture Legs on TimberWolfForest.com

Item No.	Description	Tall	Wide	Top Shank Length	Toe
FL11375-18F	Fluted	18"	3 ³ /4"	5"	1 3⁄8"
FL11375-18P	Plain	18"	3 3/ 4"	5"	1 3⁄8"
FL11375-21F	Fluted	21"	3 3/ 4"	5 1/2 "	1 3⁄8"
FL11375-21P	Plain	21"	3 3/ 4"	5 1/2 "	1 3⁄8"



Item No.	Description	Tall	Overall Width	Top Shank Length	Block	Toe
FL19375-29F	Fluted	29"	3 3⁄4"	5"	2 3/ 4"	2 1/2 "
FL19375-29P	Plain	29"	3 3/ 4"	5"	2 3/ 4"	2 1/2 "
FL19500-29F	Fluted	29"	5"	5"	2 3/ 4"	3 1/2 "
FL19500-29P	Plain	29"	5"	5"	2 3/ 4"	3 1/2 "

Items offered in up to 16 species. For prices and availability, please reference the price guide.



Scan to shop Furniture Legs on TimberWolfForest.com

134

As Our Name

Dining Table Legs SANTA FE




Item No.	Description	Tall	Wide	Top Shank Length	Bottom Shank Length
FL20375-29F	Fluted	29"	3 3/ 4"	5"	6 ³ /4"
FL20375-29P	Plain	29"	3 3⁄4"	5"	6 ³ /4"
FL20500-29F	Fluted	29"	5"	5"	6 ³ /4"
FL20500-29P	Plain	29"	5"	5"	6 ³ /4"

Items offered in up to 16 species. For prices and availability, please reference the price guide.



Scan to shop Furniture Legs on FimberWolfForest.com

Dining Table Legs SAVANNAH



Item No.	Description	Tall	Wide	Top Shank Length	Toe
FL7375-29E	Reeded	29"	3 3/4"	5"	1 5⁄8"
FL7375-29P	Plain	29"	3 3⁄4"	5"	1 5⁄8"
FL7500-29E	Reeded	29"	5"	5"	2 3/ 4"
FL7500-29P	Plain	29"	5"	5"	2 3/ 4"

Items offered in up to 16 species. For prices and availability, please rejerence the price guide.




As Unique

Scan to shop Furniture Legs on TimberWolfForest.com

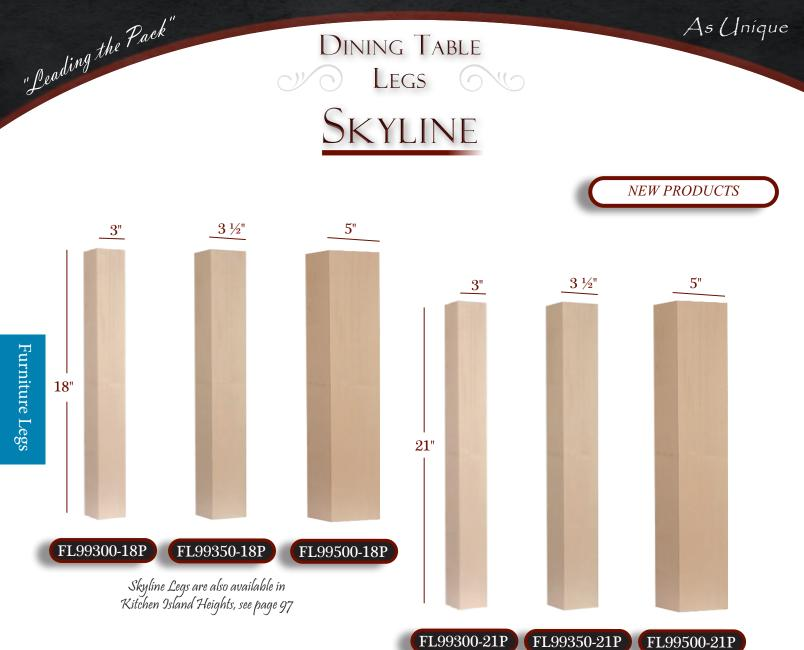
136

"Leading the Pack"

Phone: 877-504-WOLF



Items offered in up to 16 species. For prices and availability, please reference the price gui








Scan to shop Furniture Legs on TimberWolfForest.com

Item No.	Tall	Wide
FL99300-18P	18"	3"
FL99350-18P	18"	3 1/2 "
FL99375-18P	18"	3 3⁄4"
FL99500-18P	18"	5"
FL99300-21P	21	3"
FL99350-21P	21"	3 1/2 "
FL99375-21P	21"	3 3/ 4"
FL99500-21P	21"	5"

Furniture Legs



WINSTON



Item No.	Desc.	Tall	Wide	Top Shank Length	Block	Тое
FL9375-29P	Plain	29"	3 3/ 4"	5"	2 ^{15/} 16"	2 1/2 "
FL9500-29P	Plain	29"	5"	5"	2 ¹⁵ /16"	3 1/2 "

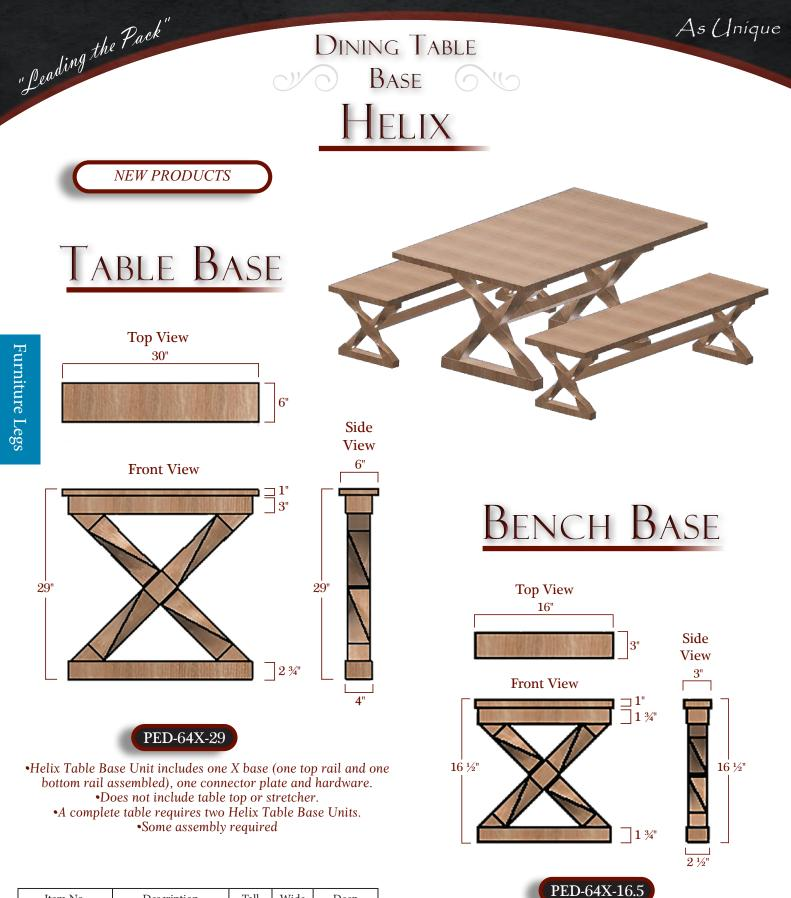
Items offered in up to 16 species. For prices and availability, please reference the price guide.





Scan to shop Furniture Legs on FimberWolfForest.con

www.TimberWolfForest.com



Item No.	Description	Tall	Wide	Deep
PED-64X-29	Helix Table Base Unit	29"	30"	6"
PED-64X-16.5	Helix Bench Base Unit	16 ½ "	16"	3"

Phone: 877-504-*WOLF*

Helix Bench Base Unit includes one X base (one top rail and one bottom rail assembled), one connector plate and hardware.
Does not include table top or stretcher.
A complete table requires two Helix Bench Base Units.
Some assembly required



Pedestal & Bun Feet

- V O O U-

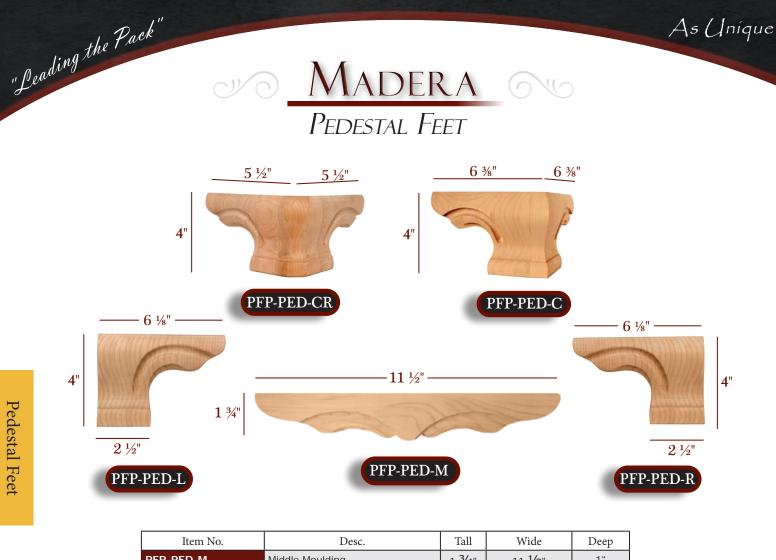


"Leading



Cathedral Pedestal	Feet available in 4	" and 4-1/2" Height
	See grid below:	5

Item No.	Desc.	Tall	Wide	Deep	Toe	Foot Thickness	Nailing Cleat Thickness
PFC-MM	Middle Moulding	1 7/8"	10"	3/4"	N/A	N/A	N/A
PFC-CS-4	Corner Square Face	4"	6"	6"	3"	N/A	N/A
PFC-CS-4.5	Corner Square Face	4 ¹ /2"	6"	6"	3"	N/A	N/A
PFC-LC-4	Left Curved Edge	4"	6"	2"	3"	1"	1"
PFC-LC-4.5	Left Curved Edge	4 ¹ /2"	6"	2"	3"	1"	1"
PFC-RC-4	Right Curved Edge	4"	6"	2"	3"	1"	1"
PFC-RC-4.5	Right Curved Edge	4 ¹ /2"	6"	2"	3"	1"	1"
PFC-CR-4	Corner Round Face	4"	6"	6"	2 5⁄8 "	N/A	N/A
PFC-CR-4.5	Corner Round Face	4 ¹ /2"	6"	6"	2 5⁄8 "	N/A	N/A
PFC-LS-4	Left Straight Edge	4"	6"	2"	3"	1"	1"
PFC-LS-4.5	Left Straight Edge	4 ¹ /2"	6"	2"	3"	1"	1"
PFC-RS-4	Right Straight Edge	4"	6"	2"	3"	1"	1"
PFC-RS-4.5	Right Straight Edge	4 ¹ /2"	6"	2"	3"	1"	1"




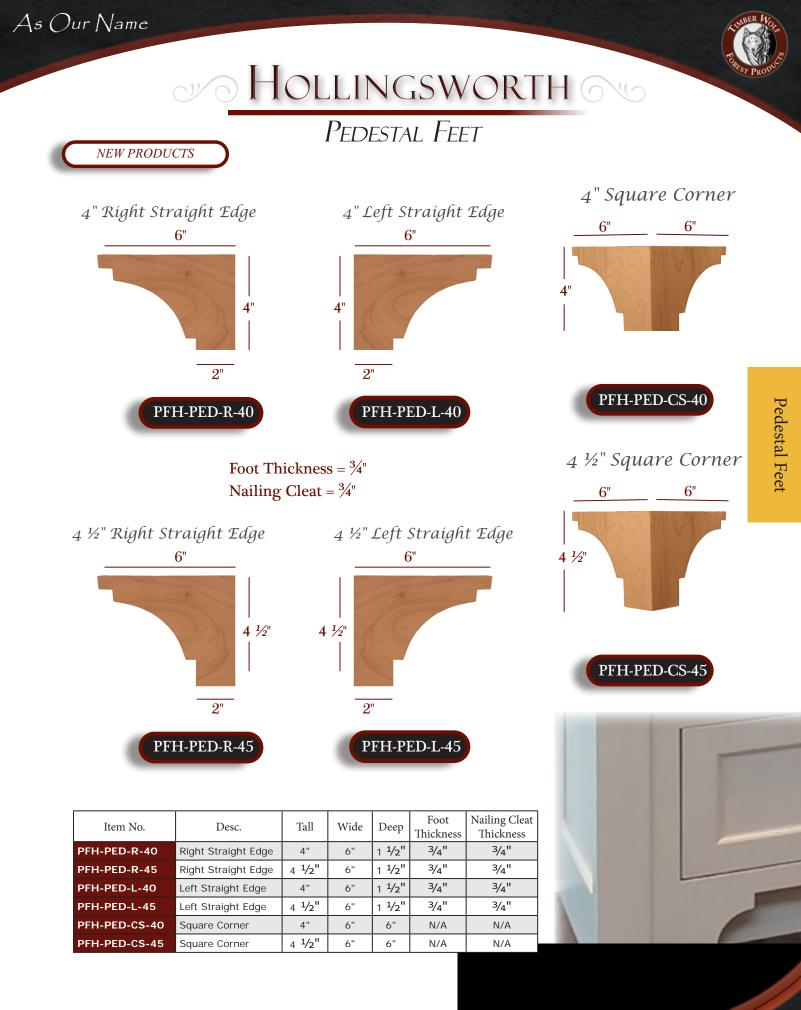
Item No.	Desc.		Wide	Deep
PFP-PED-M	Middle Moulding	1 3⁄4"	11 <mark>1/</mark> 2"	1"
PFP-PED-CR	Rounded Corner Pedestal Foot	4"	5 1/2 "	5 1/2 "
PFP-PED-C	Square Corner Pedestal Foot	4"	6 ³ /8"	6 <mark>3/</mark> 8"
PFP-PED-L	Left Straight Edge Pedestal Foot	4"	6 ¹ /8"	1 ¹ ⁄16"
PFP-PED-R	Right Straight Edge Pedestal Foot	4"	6 ¹ /8"	1 ¹ ⁄16"

~

CUSTOM WORK CAPABILITIES

Timber Wolf Forest Products realizes that needs vary as much as personalities. Often times you find the part, but need it in a different size or species. Regardless of how simple or how complex your need, Timber Wolf is your one stop custom shop for custom components.





								As	Uníque
"£	leading	(CABI	NET	& F	URN	iture F	EET	
	NEW PRO	_		\frown		Tall			
		020015		U V O	Ť	IALL	646		
							3 ¼"	4 ³ ⁄4"	
	3	$\frac{1}{2}$ "		4 ¾	/" 4			1/4	
					COLUMN THE				
	4"			4"	1	4"		4"	
		A PROPERTY OF			THE ALL	I			
		$2\frac{1}{2}$ "			3 3/4"		2 3/8"	3 7/8"	
	В	FS14S-C		BI	S14L-C	BF	S22OWS-40	BFS22OWL-40	
				_					•
4									
4" Tall Cabinet Feet		$2\frac{1}{2}$ "	_	_	3 ½"		4 3/4"	4"	
all (-			Contraction of	1	Timuterere I		
Cab	 4"			4"		4"		4"	
oine	4			4	1. B.B.Y	4		4	
t Fe				-			- 6	the second	
eet		1 1/2"		-	2 3/8"		3 5/8"	2 5/16"	
	R	FS22S		BF	S22L		BFS22XL	BF997-C	
		1.2220		DI	SEEL		DISZZAL	Br337-C	
	Item No.	Tall	Wide	Тое					
	BFS14S-C	4"	3 1/2"	2 1/2"		$3\frac{1}{2}$ "	$3\frac{1}{2}$ "	4 \$	4
	BFS14L-C BFS22OWS-40	4" 4"	4 ³ /4" 3 ¹ /4"	3 ³ /4" 2 ³ /8"		States an and so that			
	BFS22OWL-40	4"	4 3/4"	3 7/8"	_				
	BFS22S	4"	2 1/2 "	1 ¹ /2"	4"		4"	4"	7
	BFS22L	4"	3 1/2"	2 3/8"					T
	BFS22XL BF997-C	4" 4"	4 ³ /4"	3 ⁵ /8" 2 ⁵ /16"	-	2.1/1	1 3/ 11		
	BF965-C	4"	3 1/2 "	2 ¹ /2"		2 1/2"	1 ³ /8"	2 5	8
	BFS57S-40	4"	3 1/2 "	1 3/8"	BF9	65-C	BFS57S-40	BFS57L-4	40
	BFS57L-40	4"	4 3⁄4"	2 5/8"		1 / 11			
	BF920-C	4"	3 ¹ /2"	2 ¹ /4"	3	1/2"	4 1⁄2"		_
	BFS63L-40 BFS63S-40	4" 4"	4 ¹ /2" 3"	3 1/4"		Sector States		the second second second	
	BF3633-40	4	3	1 ¹ /2"				No and Alexandre	1
					4"		4"	4"	
		Scan to	a shop						
	7737-664-53		- SHOP			2 1/4"	<u> </u>		1
						20-C	BFS63L-40		
								D10000-4	
140					Phone: 872	7-504-WOLF			





4"

3"

BFS64L-40-L

4"

1 ³/4"

BFS64S-40-L

4"

4"

4"

4"

4"

4"

4"

4 1/2"

3 **1/2**"

4 ¹/2" 4 ³/4"

3 ¹/2"

4 3/4"

3 ¹/2"

2 ¹/2"

1 ¹/2"

2 **1/2**"

3"

1 3/4"

3"

1 3/4"

BFS6357-LP-40

BFS6357-SW-40

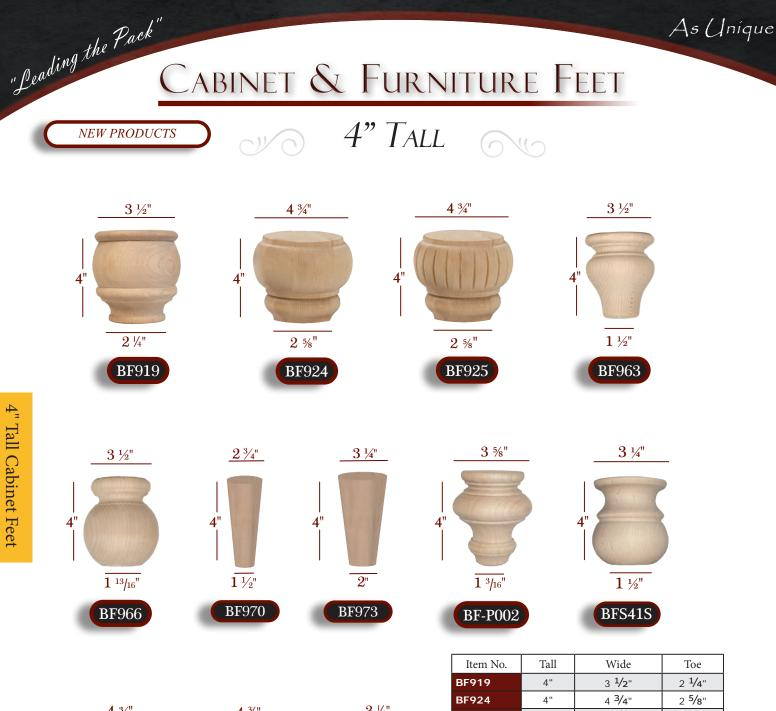
BFS6357-LW-40

BFS64L-40-L

BFS64S-40-L

BFS64L-40-R

BFS64S-40-R





Item No.	Tall	Wide	Тое
BF919	4"	3 ¹ /2"	2 ¹ /4"
BF924	4"	4 3/4"	2 ⁵ /8"
BF925	4"	4 ³ /4"	2 5/ 8"
BF963	4"	3 1/2 "	1 ¹ /2"
BF966	4"	3 1/2 "	1 ¹³ /16"
BF970	4"	2 3/ 4"	1 ¹ /2"
BF973	4"	3 ¹ /4"	2"
BF-P002	4"	3 5/8 "	1 ³ ⁄16"
BFS41S	4"	3 ¹ /4"	1 ¹ /2"
BFS41L	4"	4 ³ /4"	3"
BFS52S-40	4"	3 ¹ /4"	1 3⁄8"
BFS52L-40	4"	4 3/4"	2 7/ 8"

Items offered in up to 16 species. he price guide.



Scan to shop Bun Feet on TimberWolfForest.com

Phone: 877-504-WOLF

4" Tall Cabinet Feet



4 1/2" TALL 66



 $3\frac{1}{2}$ "





Item No.	Tall	Wide	Toe
BFS22OWL-45	4 ¹ /2"	4 3⁄4"	3 7/8"
BFS22OWS-45	4 ¹ /2"	3 1⁄4"	2 3⁄8 "
BF404-C	4 ¹ /2"	4"	1 3⁄8"
BF405-C	4 1/2 "	4 3/4"	2 ¹ /8"
BF805	4 ¹ /2"	3 1/2 "	2 1/2 "
BF820	4 <mark>1/</mark> 2"	4 ¹ /2"	3 5⁄8"
BF821	4 ¹ /2"	4 ¹ /2" x 3 ¹ /2"	3 ¹ /2" x 2 ¹ /2"
BF958-C	4 <mark>1/</mark> 2"	3 1/2 "	1 3⁄4"
BF959-C	4 ¹ /2"	4 5/8"	3"
BF998-C	4 ¹ /2"	4"	2 5/16"







www.TimberWolfForest.com

NEW PRODUCTS

"Leading the Pack"

4 1/2" TALL



Tall

Item No.



Toe



4 ¹ /2"	4 3/4"	2 3/4"	
4 ¹ /2"	4 3/4"	2 3/4"	
4 ¹ /2"	4 3/4"	2 3/4"	
4 ¹ /2"	2 3/ 4"	1 ³ /8"	
4 ¹ /2"	3 1/2 "	1 ¹ /2"	
4 ¹ /2"	2 3/ 4"	1 ¹ /2"	
4 <mark>1/</mark> 2"	3 ¹ /4"	2"	
4 1/2 "	4 ¹ /2"	2 1/ 8"	
4 ¹ /2"	3 ¹ /4"	1 ³ /8"	
4 <mark>1/</mark> 2"	4 ³ /4"	2 7/8"	
	$\begin{array}{c} 4 \ \frac{1}{2}"\\ \end{array}$	$4 \frac{1}{2}$ " $4 \frac{3}{4}$ " $4 \frac{1}{2}$ " $4 \frac{3}{4}$ " $4 \frac{1}{2}$ " $2 \frac{3}{4}$ " $4 \frac{1}{2}$ " $3 \frac{1}{2}$ " $4 \frac{1}{2}$ " $2 \frac{3}{4}$ " $4 \frac{1}{2}$ " $3 \frac{1}{4}$ " $4 \frac{1}{2}$ " $3 \frac{1}{4}$ " $4 \frac{1}{2}$ " $4 \frac{1}{2}$ " $4 \frac{1}{2}$ " $3 \frac{1}{4}$ "	$4 \frac{1}{2^n}$ $4 \frac{3}{4^n}$ $2 \frac{3}{4^n}$ $4 \frac{1}{2^n}$ $4 \frac{3}{4^n}$ $2 \frac{3}{4^n}$ $4 \frac{1}{2^n}$ $2 \frac{3}{4^n}$ $1 \frac{3}{8^n}$ $4 \frac{1}{2^n}$ $2 \frac{3}{4^n}$ $1 \frac{3}{8^n}$ $4 \frac{1}{2^n}$ $2 \frac{3}{4^n}$ $1 \frac{3}{8^n}$ $4 \frac{1}{2^n}$ $2 \frac{3}{4^n}$ $1 \frac{1}{2^n}$ $4 \frac{1}{2^n}$ $2 \frac{3}{4^n}$ $1 \frac{1}{2^n}$ $4 \frac{1}{2^n}$ $3 \frac{1}{4^n}$ 2^n $4 \frac{1}{2^n}$ $4 \frac{1}{2^n}$ $2 \frac{1}{8^n}$ $4 \frac{1}{2^n}$ $3 \frac{1}{4^n}$ $1 \frac{3}{8^n}$

Wide





Phone: 877-504-WOLF

CABINET & FURNITURE FEET

4 1/2" TALL

NEW PRODUCTS



Item No.	Tall	Wide	Тое	4 1/2"	3 1/2"
BF964-C	4 ¹ /2"	3 ¹ /2"	2 ¹ /2"	4 /2	<u> </u>
BFS57L-45	4 ¹ /2"	4 ³ /4"	2 5/8"		
BFS57S-45	4 ¹ /2"	3 1/2 "	1 3⁄8"		
BFS63L-45	4 ¹ /2"	4 ¹ /2"	3"		State of the second sec
BFS63S-45	4 ¹ /2"	2 1/2 "	1 ¹ /2"	4 1/2"	4 1⁄2"
BFS6357-LW-45	4 ¹ /2"	4 ¹ /2"	2 1/2 "		Wie all
BFS6357-SW-45	4 ¹ /2"	3 1/2 "	1 ¹ /2"		
BFS6357-LP-45	4 ¹ /2"	4 ¹ /2"	2 1/2 "		
BFS6357-SP-45	4 ¹ /2"	3 1/2 "	1 ¹ /2"	$\frac{21}{2}$	1 ¹ /2"
BFS64L-45-L	4 ¹ /2"	4 3/4"	3"	_ /-	
BFS64S-45-L	4 ¹ /2"	3 1/2 "	1 3⁄4"	BFS6357-LW-45	BFS6357-SW-45
BFS64L-45-R	4 ¹ /2"	4 3/4"	3"	BF50357-LW-45	DF50357-5W-45
BFS64S-45-L	4 ¹ /2"	3 ¹ /2"	1 3⁄4"		

4 ½"

 $2\frac{1}{2}$ "

BFS6357-LP-45

4 ½"



3 ½"

4 ¾



 $3\frac{1}{2}$ "

As Unique

VARIOUS HEIGHTS



 $2^{3/4}$ "

 $1^{\frac{1}{2}}$

BF972

Tall

6 ¹/2"

3"

3 3⁄4"

5"

5"

6"

6"

9 ¹/8'

9 ¹/8"

6"

Item No.

BF951

BF975

BF990

BF945

BF930

BF972

BF976

BF912

BF913

BF914-C

3 ¼"

2"

Wide

3 5/8"

4 3/4"

4 3/4"

3 **1/2**"

4"

2 3⁄4"

3 1/4"

3 3/8'

3 3/8"

6"

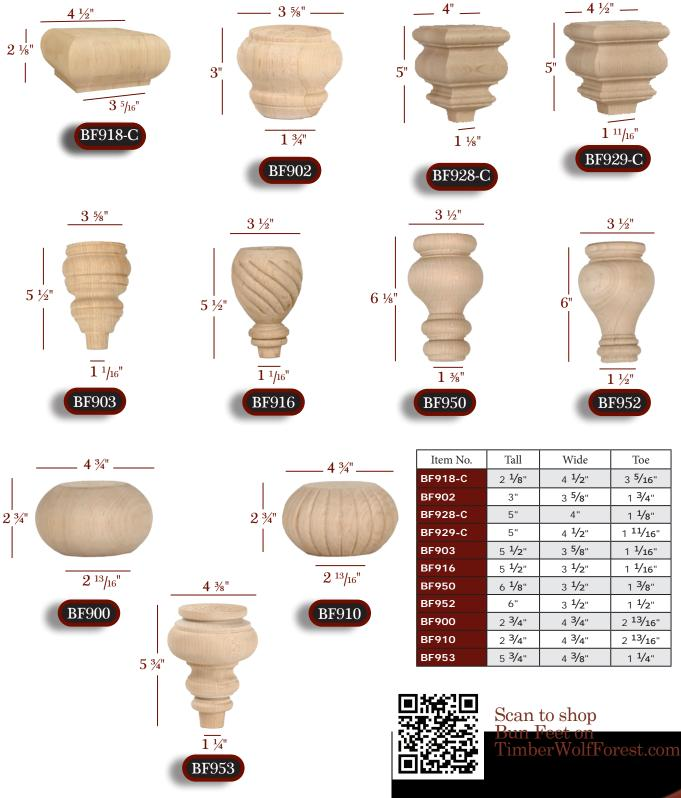
"Leading the Pack"



Var. Height Cabinet Feet



Various Heights



"Leading" CABINET & FURNITURE FEET

As Unique

VARIOUS HEIGHTS





TAPERED PEG LEGS

1 ³4" Square Legs



Pictured Left to Right: BF175-125, BF175-100, BF175-90 2 ¼" Square Legs



Pictured Left to Right: BF225-55, BF225-80, BF225-95

	Item No.	Tall	Wide	Тое	
	BF175-85	8 1/2 "	1 3⁄4"	7/8"	
sť	BF175-90	9"	1 ³ ⁄4"	7/8"	
Pegs	BF175-95	9 ¹ /2"	1 3/4"	7/8"	
3/4"	BF175-100	10"	1 ³ ⁄4"	7/8"	
e T	BF175-115	11 ¹ /2"	1 ³ ⁄4"	7/8"	
	BF175-120	12"	1 ³ ⁄4"	7/8"	(
	BF175-125	12 1⁄2 "	1 3⁄4"	7/8"	

PEG LEGS COME IN A VARIETY OF LENGTHS AS SEEN BELOW.

<u> </u>				
	Item No.	Tall	Wide	Toe
	BF225-40	4"	2 ¹ /4"	1 ¹ /8"
	BF225-45	4 ¹ /2"	2 ¹ /4"	1 ¹ /8"
	BF225-50	5"	2 ¹ /4"	1 ¹ /8"
	BF225-55	5 1/2 "	2 ¹ /4"	1 1⁄8"
sĝ	BF225-60	6"	2 1/ 4"	1 1⁄8"
۳ ۳	BF225-65	6 ¹ /2"	2 ¹ /4"	1 ¹ /8"
1/4" Pegs	BF225-70	7"	2 ¹ /4"	1 ¹ /8"
2	BF225-80	8"	2 ¹ /4"	1 ¹ /8"
	BF225-85	8 1/ 2"	2 ¹ /4"	1 ¹ /8"
	BF225-90	9"	2 ¹ /4"	1 ¹ /8"
	BF225-95	9 ¹ /2"	2 ¹ /4"	1 1⁄8"
	BF225-115	11 ¹ /2"	2 1/ 4"	1 ¹ /8"


Items offered in up to 16 species. For prices and availability, please reference the price guide.





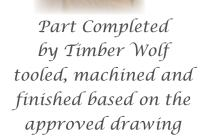
Custom Fabrication





Inspirational picture, drawing or sketch sent from customer

Drawing created by Timber Wolf for customer approval



Custom Process

In addition to the hundreds of products we offer, we can custom build your unique design. Timber Wolf makes the custom process easy. Start by sending us a picture maybe from online or simply a sketch. From there, we will provide a quote, then a 2D line drawing and/or a 3D rendering for customer approval and ultimately a custom designed and built embellishment to meet your customer's needs.



www.TimberWolfForest.com

Species Available

STANDARD SPECIES - See Pricelist for Leadtime on Standard Species

though normally is considered a paint-grade.

brown in color. Uniform in color.



"Leading the Pack"

ALDER - Classified as a hardwood, the wood is soft, white when first cut, turning to pale red which often looks similar to cherry. It is characterized by its straight closed grain and even texture. It takes stain well. Being rather light, soft and uniform in color, it can be easily worked.

CHERRY - Classified as a hardwood, the reddish-brown wood is hard, strong and heavy. Our cherry is 95%+ red with minimal to no sap. This wood sands and finishes beautifully, making it a highly desired species for the making of furniture and cabinetry.



MAPLE - This wood has medium density, strength and hardness. It is a light, closed grained, uniform in color species. Light greys and light browns may appear. No dark colors. It is stain or paint grade.

POPLAR - This soft, fine-grained species is considered a paint grade wood. Poplar, normally light in color, may have medium to light green color but no black or purple allowed. This species can be stained

RED OAK - This wood is known for being very heavy, strong, hard and coarse grained. Pale reddish



RUBBERWOOD - This is wood from the Pará rubber tree, and is harvested only after it completes its latex producing cycle, generally when it is 25-30 years old. Our rubberwood is advertised as an "environmentally friendly" wood, as it makes use of plantation trees that have already served a useful function. It has a dense grain that is easily controlled in the kiln drying process. Uniform light brown in color, this species can be stained or painted.



WHITE PINE - The wood is a soft, lightweight wood. It has a straight grain and a fine even texture. White pine is creamy white or a pale straw color often having the characteristic solid pine knots.

PREMIUM SPECIES - See Pricelist for Leadtime on Premium Species



HICKORY - The wood is very hard, dense and durable. The grain is normally straight, however sometime can be irregular or wavy. Hickory varies widely between color from reddish brown, white and lighter brown.



WHITE HARD MAPLE - The wood is a closed grain hard wood. The sapwood can be very white in color. Hard Maple is usually very consistent in color and uniform in accepting stains. A favorite of the stain grade species.



WHITE OAK - This wood is a straight grain, a medium coarse grain hardwood. White Oak is harder and heavier than Red Oak. It ranges in color from dark brown to light brown, lacking the reddish tones of the Red Oak. Because of the tighter, straighter grain pattern, a more consistent finish is accomplished.



Species Available

SPECIALIZED AND RUSTIC SPECIES - See Pricelist for Leadtime on Premium Species



SAPELE/MAHO - One of the most valued of the premium species in furniture and cabinetry. The wood has a characteristic grain and a medium coarse texture. It varies from medium red to light reddish brown. Uniform in color. You may request the African Mohogany or Sapele when you order.



WALNUT - Considered rare, Walnut is a valued favorite of the premium wood species. Very durable and strong, its naturally chocolate brown color and exquisite closed grain pattern sets it apart from all others. This wood finishes beautifully.



QUARTER SAWN WHITE OAK - Having an amazingly straight grain pattern, this white oak is milled so the annular growth rings intersect the face of the board close to 90 degrees. Consistant in grain pattern and color this wood is sought after for both cabinetry and furniture.



RUSTIC ALDER - While similar to our standard alder this wood contains knots, dark and light streaks in the color, and possibly some cracks. It is stable to work with and provides a rustic and more natural look.



RUSTIC HICKORY - While similar to our standard hickory this wood contains knots, dark and light streaks in the color, and some cracks. It is stable to work with and provides a rustic and more natural look.



RUSTIC CHERRY - While similar to our standard cherry this wood contains knots, dark and light streaks in the color, and possibly some cracks. It is stable to work with and provides a rustic and more natural look.

Looking for Simple Square Turning Blanks?

Contact our office for available sizes



As Unique

EXTRA OPERATIONS



"Leading the Pack"

END TRIM - This operation cuts the leg down by removing inches from the shank to adjust the overall height of the post. Determined by customer.

SPLITTING - This operation cuts the leg in half from the top down, producing two equal halves. When splitting legs or posts with windows, the front face only will be windowed.















DIAGONAL SPLIT - This operation cuts the leg in half from the top down from corner to corner.

PARTIAL NOTCH - This process removes one quarter of the post from the top down and stops 4" before reaching the bottom. This can be adjusted to fit your need.

FULL NOTCH - This operation removes one quarter of the post entirely.

QUARTERING - This operation cuts the leg from the top down, producing four equal pieces.

BORE THROUGH - This process simply bores a 9/16" hole through the post top to bottom.

ELECTRICAL OUTLET NOTCH - This operation mortisess the top shank to accept an electrical receptical.

FINISHING - Finishing - call for custom quote and available finishes.

HARDWARE INSTALLATION - This operation instals hardware chosen by the customer.

Street Address/P.O. Box: Street Address/P.O. Box: City: State: Zip: City: Phone#: Phone#: Email: Fax#:	As Our Name				Timer J		
Company Name: Company Name: Street Address/P.O. Box: Street Address/P.O. Box:	FORES	T PRODUCTS ing the Pack" Email, Fax or Mail to: sales@TimberWolfForest.com Fax: 828-728-7554 P.O. Box 608	Order Online: cal Phone	Date: www.timberwo or 'l us toll free at: e: 877-504-WOI (965	lfforest.com		
Street Address/P.O. Box: Street Address/P.O. Box: City: State: Zip: City: Phone#: Phone#: Email: Fax#:	Name <u>:</u>		Name:				
City: State: City: State: State: Zip: Zip: Zip: Zip: Phone#: Phone#: Phone#: Phone#:	Company Name:		Company Name:				
Zip: Zip: Phone#: Phone#: Email: Fax#:	Street Address/P.O.	Box:	Street Address/P.O. Bo	эх:			
Phone#: Phone#: Email: Fax#:	City:	State:	City:		State:		
Email:Fax#:	Zip:		Zip:				
	Phone#:		Phone#:				
Page Quantity Item Number Species Description Unit Price Extended Price Image: International Internationa Internatione Internatione International Internatione Internation	Email:		Fax#:				
	Page Quantity Ite	m Number Species	Description	Unit Price	Extended Price		

Special Instructions:		SUBTOTAL	
		Shipping, Packing, Insurance & Handling, (to be applied upon Shipping)	
Payment Method:		Inquire for Next Day Delivery and 2nd Day Delivery	
□ Mastercard □ Visa □ American Expres	ss 🗖 Discover	TOTAL	
Inastercard D visa D American Expres			
Card#	CVV#	Expiration Date	
	Х		
Print Name as it appears on the Card	Authorized Signature		

www.TimberWolfForest.

Print Name as it appears on the Card

Index by Product Category / Series

Ceading the	Index by Product Category /	SERIES
	Appliques And Onlays	
	Appliques	Page 48
	Onlays	Pages 49-50
	Plinth Blocks	Page 50
	Cabinet & Furniture Feet	
	4" Tall Bun Feet	Pages 146-148
	4-1/2" Tall Bun Feet	Pages 149-151
	Queen Anne Feet	Page 156
	Tapered Peg Feet	Page 155
	Various Height Bun Feet	Pages 152-154
	Cabriole And Queen Anne	
	Cabriole Legs	Pages 109-110
	Jebella Series (Queen Anne)	Page 110
	Queen Anne Series	-
	Corbels And Brackets	-
	Acanthus Corbels	Pages 37 - 38
	Bar Brackets	Pages 29 - 33
	Bridge-To-Hutch Corbels	e
	Hood Corbels	Pages 29 - 33
	Mission Corbels	Pages 39 - 44
	Overhang Brackets	Pages 29 - 33
	Traditional Corbels	Pages 45 - 47
	Transitional Corbels	•
	Trim-To-Height Corbels	Pages 34 - 35
	Corner Posts and Vanity Legs	1460001 00
	Cathedral Series	Pages 102-103
	Vanity Legs	Pages 102-103
	Furniture Legs	1 4 9 6 9 1 0 1 1 0 7
	Charleston Series	Page 114
	Cosmo Series	Pages 115-117
		e
	Dellinger Series	•
	Georgian Series Hamilton Series	•
		Pages 119-121
	Harvest Series	Pages 121-123
	Helix Series	Pages 124-126
	Jamestown Series	•
	Kingston Series	U
	Lincoln Series	Pages 128-130
	Madison Series	Pages 131
	Monte Cristo Series	Pages 132-133
	Salem Series	U
	Santa Fe Series	0
	Savannah Series	0
	Shaker Series	
	Skyline Series	Pages 137-138
	Winston Series	
	Kitchen Island Legs - 36" & 42" (Round Profile)	5
	Acanthus Series	Page 56
	Asheville Series	
	Auburn Series	0
	Bellington Series	U
	Cavetto Series	Page 58
	Cavetto Series	Page 58 Page 58





Kitchen Island Legs - 36" & 42" (Round Profile) cont. Page 60 Franklin Series Georgian Series Page 62 Page 62 Hamilton Series Page 63 Harvest Series Page 64 Jamestown Series Kennedy Series Page 64 Kimerick Series Page 65 Kingston Series Page 66 Lakeland Series Page 67 Lincoln Series Page 67 Madison Series Page 68 Monte Cristo Series Page 69 Roanoke Series Page 69 Rochester Series Page 70 Roosevelt Series Page 70 Salem Series Page 71 Santa Fe Series Page 72 Savannah Series Page 73 Solomon Series Page 73 Truman Series Page 74 Victoria Series Page 75 Page 76 Vista Series Westminister Series Page 77 Williamsburg Series Page 78 Page 77 Winston Series --Kitchen Island Legs - 36" & 42" (Square Profile) Branson Series Pages 80-81 Page 79 Brunswick Series Cambridge Series Page 82 Charleston Series Page 83 Charlotte Series Page 82 Cosmo Series Page 84 Dillon Series Page 85 Ellis Series Page 85 Emma Series Page 86 Page 87 Helix Series Heritage Series Page 88 Liberty Series Page 88 Page 89 Livingston Series Manhattan Series Page 89 Maverick Series Page 90 Millennial Series Page 90 Mission Series Pages 92-95 Monaco Series Page 96 Pinehurst Series Page 96 Page 97 Pittsburgh Series Shaker Series Page 98 Shenandoah Series Page 98 Skyline Series Page 97 Vanderbilt Series Page 99 Venetian Series Page 99 --Pedestal Table Base Helix Series Page 140 Tuscan Series Page 141 --Pedestal Feet Cathedal Series Madera Series

Hollingsworth Series www.TimberWolfForest.



For I know the plans I have for you, declares the LORD, plans to prosper you and not to harm you, plans to give you hope and a future. Jeremiah 29:11



Sales@TimberWolfForest.com www.TimberWolfForest.com Phone: 877-504-WOLF (9653)

> P. O. Box 608 3189 Freezer Locker Road Hudson, NC 28638